

HEALTH QUARTERLY STATEMENT

AS OF MARCH 31, 2022

OF THE CONDITION AND AFFAIRS OF THE

Aetna Health Inc. (a Maine corporation)

NAIC G	roup Code <u>0001</u> <u>0001</u> NAIC C	ompany Code 95517 Employer's	s ID Number01-0504252
Organized under the Laws of	Maine	State of Domicile or Port of E	Entry ME
Country of Domicile	U	nited States of America	
Licensed as business type:	Health	Maintenance Organization	
Is HMO Federally Qualified? Yes	5[] No[X]		
Incorporated/Organized	10/03/1995	Commenced Business	04/10/1996
Statutory Home Office	191 Marginal Way, Suite G		Portland, ME, US 04101
	(Street and Number)	(City o	or Town, State, Country and Zip Code)
Main Administrative Office	1	1 Farmington Avenue,	
н	artford, CT, US 06156	(Street and Number)	800-872-3862
	vn, State, Country and Zip Code)		Area Code) (Telephone Number)
Mail Address	151 Farmington Avenue, RT21		Hartford, CT, US 06156
<u> </u>	(Street and Number or P.O. Box)	(City c	or Town, State, Country and Zip Code)
Primary Location of Books and Re		1 Marginal Way, Suite G	
P	ortland, ME, US 04101	(Street and Number)	800-872-3862
	vn, State, Country and Zip Code)	(/	Area Code) (Telephone Number)
Internet Website Address		www.aetna.com	
Statutory Statement Contact	Kim E. Roth		215-775-6508
	(Name)		(Area Code) (Telephone Number)
Statu	toryReporting@aetna.com (E-mail Address)		860-262-7767 (FAX Number)
	Duncan Graeme Stuart Edward Chung-I Lee	OFFICERS Principal Financial Officer and	Controller Steven Matthew Conte #
Derek Scott Blunt, Senior	Investment Officer Frank Ferris	OTHER Chronister III, Assistant Controller	Peter Keller, Assistant Controller
Whitney Dorothy Lavoie, A	ssistant Controller Gregory S	tephen Martino, Vice President	Tracy Louise Smith, Vice President and Treasurer
	DIREC	TORS OR TRUSTEES	
Vincent John Lis	comb, Jr.	Spence William Papke	Duncan Graeme Stuart
all of the herein described assets statement, together with related e: condition and affairs of the said re in accordance with the NAIC Anni rules or regulations require differei Furthermore, the scope of this att	were the absolute property of the said report thibits, schedules and explanations therein co porting entity as of the reporting period stated ual Statement Instructions and Accounting Pri cees in reporting not related to accounting pra estation by the described officers also include	ting entity, free and clear from any liens ntained, annexed or referred to, is a full a above, and of its income and deductions actices and Procedures manual except citices and procedures, according to the b es the related corresponding electronic	porting entity, and that on the reporting period stated above, s or claims thereon, except as herein stated, and that this and true statement of all the assets and liabilities and of the s therefrom for the period ended, and have been completed to the extent that: (1) state law may differ; or, (2) that state best of their information, knowledge and belief, respectively. filing with the NAIC, when required, that is an exact copy uested by various regulators in lieu of or in addition to the
_ Dun Set	/		Itw M. Conto
Duncan Graeme S President		dward Chung-I Lee President and Secretary	Steven Matthew Conte Principal Financial Officer and Controller
State of Pennsylvania County of Montgomery	State of Conr County of Harti		State of Pennsylvania County of Montgomery
Subscribed and sworn to before m	e this Subscribed and sv	vorn to before me this	Subscribed and sworn to before me this
Det day of April	, 2022 day of	, 2022	2014 day of April 2022
4			
NOTARY PUBLIC (Seal)	NOTARY PUBLIC	(Seal)	NOTARY PUBLIC (Seal)

Commonwealth of Pennsylvania - Notary Seal KIM E. ROTH, Notary Public Montgomery County My Commission Expires April 25, 2025 Commission Number 1141410

Commonwealth of Pennsylvania - Notary Seal KIM E. ROTH, Notáry Public Montgomery Gounty My Commission Expires April 25, 2025 Commission Number 1141410

a. Is this an original filing? Yes [X] No []



HEALTH QUARTERLY STATEMENT

AS OF MARCH 31, 2022

OF THE CONDITION AND AFFAIRS OF THE

Aetna Health Inc. (a Maine corporation)

NAIC	Group Code 0001 (Current)	0001 NAIC C	Company Code	e <u>95517</u>	Employer's ID	Number 01-05042	52			
Organized under the Laws of		. ,	St	ate of Domicile	or Port of Entry	۷	ME			
Country of Domicile		U	Jnited States o	f America						
Licensed as business type:		Health	h Maintenance	Organization						
Is HMO Federally Qualified?	Yes[] No[X]									
Incorporated/Organized	10/03/19	95		Commenced	Business	04/10	/1996			
Statutory Home Office	191 Marginal					Portland, ME, US 04101				
	(Street and	l Number)			(City or To	own, State, Country and Z	ip Code)			
Main Administrative Office			51 Farmington							
	Hartford, CT, US 06156		(Street and N	umber)		800-872-3862				
(City or	Town, State, Country and Z	ip Code)			(Area	a Code) (Telephone Num	per)			
Mail Address	151 Farmington Ave	nue, RT21				Hartford, CT, US 06156_				
	(Street and Number o	r P.O. Box)			(City or To	own, State, Country and Z	ip Code)			
Primary Location of Books and	Records	19	91 Marginal W	ay, Suite G						
	Portland, ME, US 04101		(Street and N	umber)		800-872-3862				
(City or	Town, State, Country and Z	ip Code)			(Area	a Code) (Telephone Numb	per)			
Internet Website Address			www.aetna	LCOM						
-						045 375 0500				
Statutory Statement Contact		Kim E. Roth (Name)	····			215-775-6508 (Area Code) (Telephone Number)				
S	tatutoryReporting@aetna.cc	m								
	(E-mail Address)					(FAX Number)				
			OFFICE	RS			,			
		aeme Stuart	Prine	cipal Financial (Officer and Con	troller Steven	Matthew Conte #			
Vice President and Secret	aryEdward C	hung-I Lee								
Derek Seett Divert Con	ing law attached Officer	Frends Frank	OTHER	-						
	ior Investment Officer e, Assistant Controller			Assistant Cont no, Vice Preside		Tracy Louise Smith, Vic	sistant Controller e President and Tre	asurer		
			CTORS OR	TDUETEES						
Vincent John	Liscomb, Jr.		Spence William			Duncan Gr	aeme Stuart			
The officers of this reporting er all of the herein described ass statement, together with relate condition and affairs of the saic in accordance with the NAIC A rules or regulations require diffi Furthermore, the scope of this (except for formatting difference enclosed statement.	ets were the absolute prop d exhibits, schedules and ex- d reporting entity as of the re unual Statement Instruction prences in reporting not rela- attestation by the describe	erty of the said repo planations therein co porting period stated is and Accounting Pri red to accounting pra d officers also include	orting entity, fre ontained, anne d above, and or ractices and P actices and pro des the related	ee and clear fro exed or referred f its income and rocedures man roedures, accord d corresponding	om any liens or to, is a full and I deductions the ual except to the ding to the best g electronic filir	claims thereon, except a true statement of all the a erefrom for the period end ne extent that: (1) state law of their information, knowl og with the NAIC, when re	s herein stated, and ssets and liabilities a ed, and have been c w may differ; or, (2) edge and belief, res equired, that is an ex	d that this and of the completed that state pectively. xact copy		
						Ito 1	n- Conto			
Duncan Graem Presider			Edward Chung President and			Steven M Principal Financial	atthew Conte Officer and Control	ler		
State of Pennsylvania County of Montgomery		State of Con County of Hart				State of Pennsylvan County of Montgomer				
Subscribed and sworn to befor	e me this	Subscribed and su		me this		Subscribed and sworn to	before me this			
day of	, 2022	22 day of _/		enterre	022	day of		, 2022		
NOTARY PUBLIC (Seal)		NUTART PUBLIC	(Jeal)			NOTARY PUBLIC (Seal)				



a. Is this an original filing? Yes [X] No [] b. If no,

- State the amendment number.....
 Date filed
 Number of pages attached......

AssetsNonstitute AssetsCode 1. 2.Maintel Asset1. Bords20 (BR 00)02.2 (BR 00)02.9 (BR 00)02.1 Polemed ators0000002.2 Common stocks1.96 00000003.1 Frettiens00000003.2 Other than first item000000003.2 Other than first item000 <td< th=""><th></th><th colspan="9">ASSETS</th></td<>		ASSETS								
Accord Networkstein Med Amilie Accord Med Amilie Accord Amine Accord 1. Bords. 23.081,03 23.081,03 23.081,03 23.081,03 2. Studia		-								
1 Bonds. 21,000,000					Net Admitted Assets	Prior Year Net				
2 2.1 Performed stacks 0 0 2.1 Spectree stacks 1,966,019 0 0 3.1 Spectree stacks 1 0 0 0 3.1 Spectree stacks 1 0 0 0 0 3.2 Over frame tasks 0 0 0 0 0 0 4.1 Properties tasks of the postuction of income (tess 0	1	Pondo								
2.1 Pretered stacks 0 0 1,440,009 3. Morpage loase on real estate: 0 0 0 0 3.1 Print lines 0 0 0 0 0 4. Real state: 0 0 0 0 0 0 4. Real state: 0 0 0 0 0 0 0 4. Real state: 0 0 0 0 0 0 0 0 4.1 Properties loss for the graduation of moore (less 0 <td< td=""><td></td><td></td><td></td><td>0</td><td></td><td></td></td<>				0						
2.2 common actiols 1,940,019 0 1,949,019 3.1 Frailiers 0 0 0 0 3.2 Other then fore lane. 0 0 0 0 4. Read relate: 0 0 0 0 0 5.1 Operation accupied by the company (less 5 0 0 0 0 6. Cach (S. 0 0 0 0 0 7. Detrophics accupied by the production of income (less 0 0 0 0 6. Cach (S. 0 0 0 0 0 0 6. Cach (S. 0	۷.		0	0	0	0				
3.1 Frag Imm 0 0 0 3.2 Other than fut large 0 0 0 4. Read relate: 0 0 0 0 4.1 Proporties excupied by the company (loss \$ 0 0 0 0 4.2 Proporties near full production of income (loss 0 0 0 0 5. Cach (S -0.1, cash equivalents 0 0 0 0 6. Control Charm (including \$ permisminates) 0 0 0 0 7. Detrivatives 0	3		1,010,010							
3.2 Other finant tens	0.		0	0	0	0				
4. Beak install					0	0				
4.1 Properties occupient by the company (less 3 0 0 0 0 4.2 Properties hold for the production of income (less 0 0 0 0 4.3 Properties hold for the production of income (less 0 0 0 0 4.3 Properties hold for site (less 5 0 0 0 0 0 6 Cank (6 0 0 0 0 0 0 0 7. Derivatives 0 0 0 0 0 0 0 8 Come invested assets 0	4.									
4.2 Properties held for the production of income (less 0 5 0 0 4.3 Properties held for sale (less \$ 0 contractions 0 0 6 0.1,55,375 8.885 7 0.1,55,375 8.885 8 0 0 9 0 0 9 0 0 9 0 0 9 0 0 9 0 0 10 Securities indirg intrivestid collateral staste 0 0 10 Securities indirg intrivestid collateral staste 0 0 0 11 Aggrapate write-ins of invitated assets (lines 1 to 11) 41.172,43 30.75 30.75 13 Titte plants lines 4 0 0 0 0 0 14 Investment income due and accrued 223.662 63.867 139.175 80 15.2 Accordina considerations - - 0 - - - -		4.1 Properties occupied by the company (less \$								
\$ encurbances) 0 4.3 Proportise hold for sale (less \$			0	0	0	0				
4.3 Properties held for sale (less 5					0	0				
mounthrances					0	0				
(S					0	0				
investments (\$	5.	Cash (\$0), cash equivalents								
investments (\$		(\$10, 155, 375) and short-term								
7. Derivatives 9 0 8. Other invested assets 0 0 9. Receivables for securities 0 0 10. Securities lending reinvested collateral assets 0 0 0 11. Aggregate withens for invested assets 0 0 0 0 12. Subtatis, cash and invested assets 0 0 0 0 0 13. Title plants less 5		investments (\$								
8. Other invested assets 0 0 0 9. Receivables for securities 0 0 0 0 10. Securities indring reinvested calitatinal assets 0 0 0 0 12. Subtotals, cash and invested assets (Lines 1 to 11) .41, 172, 433 .0 .41, 172, 433 .33, 761 13. Title plante less 5	6.	Contract loans (including \$ premium notes)	0	0	0	0				
9. Receivables for securities 0 0 0 10. Securities lending reinvested collateral assets 0 0 0 11. Aggregate white-its for invested assets 0 0 0 0 12. Studiotals, cash and invested assets 0 0 0 0 0 13. Title plants less \$						0				
10. Securities tending relevisated collideral assets 0 0 0 11. Aggregate write-ins for invested assets 0 0 0 0 12. Stuticitial, cash and invested assets (Lines 10 11) .11,172,433 .00 .11,172,433 .00 .00 0	8.	Other invested assets			0	0				
11. Aggregate write-ins for invested assets 0 0 0 12. Subtotals, cash and invested assets 0 <td>9.</td> <td>Receivables for securities</td> <td>0</td> <td>0</td> <td>0</td> <td>0</td>	9.	Receivables for securities	0	0	0	0				
12 Subtraits, cash and invested assets (Lines 1 to 11) 41,172,433 0 41,172,433 88,765 13 Tile parts less S	10.					0				
13. Title plants less \$	11.	Aggregate write-ins for invested assets	0	0	0	0				
only	12.	Subtotals, cash and invested assets (Lines 1 to 11)		0						
14. Investment income due and accrued 203,855	13.		0	0	0	0				
15. Premiums and considerations: 223,042	14									
15.1 Uncollected premiums and agents' balances and installments booked but deferred and not yet due (including \$				0						
15.2 Deferred premiums, agents' balances and installments booked but defered and not yet due (including \$	15.		223 042	63 867	159 175	84 469				
deferred and not yet due (including \$										
earned but unbilled premiums) 0 15.3 Accrued retrospective premiums (\$										
15.3 Accrued retrospective premiums (\$					0	0				
Contracts subject to redetermination (\$6, 578, 673) 7, 015, 368 0 7, 015, 368 4, 581 16. Reinsurance: 0										
16. Reinsurance: 0 0 0 16.1 Amounts recoverable from reinsurers 0 0 0 16.2 Funds held by or deposited with reinsured companies 0 0 0 16.3 Other amounts receivable enderting to uninsured plans 399,303 0 399,303 433 18.1 Current federal and foreign income tax recoverable and interest thereon 249,324 0 249,324 444 19. Guaranty funds receivable or on deposit 0 0 0 0 0 20. Electronic data processing equipment and software 0		······································	7 015 368	0	7 015 368	4 581 181				
16.1 Amounts recoverable from reinsurers 0 0 0 16.2 Funds held by or deposited with reinsured companies 0 0 0 16.3 Other amounts receivable under reinsurance contracts 0 0 0 17. Amounts receivable relating to uninsured plans 339,303 0 3399,303 433 18.1 Current federal and foreign income tax recoverable and interest thereon 249,324 .044 .044 18.2 Net deferred tax asset 138,448 0 138,448 .038 19. Guaranty funds receivable or on deposit 0 0 0 .00 20. Electronic data processing equipment and software 0 0 0 .00 .00 21. Furniture and equipment, including health care delivery assets .0 .00	16.									
16.2 Funds held by or deposited with reinsured companies 0 16.3 Other amounts receivable under reinsurance contracts 0 17. Amounts receivable relating to uninsured plans 399,303 0 399,303 18.1 Current federal and foreign income tax recoverable and interest thereon 249,324 0 249,324 18.2 Net deferred tax asset 138,448 0 138,448 138 19. Guaranty funds receivable or on deposit 0 0 0 0 20. Electronic data processing equipment and software 0 0 0 0 21. Furniture and equipment, including health care delivery assets 0 0 0 0 (\$		16.1 Amounts recoverable from reinsurers	0	.0	0	0				
16.3 Other amounts receivable under reinsurance contracts					0	0				
17. Amounts receivable relating to uninsured plans		16.3 Other amounts receivable under reinsurance contracts				0				
18.1 Current federal and foreign income tax recoverable and interest thereon 249,324 0 249,324 4443 18.2 Net deferred tax asset 138,448 0 138,448 138 19. Guaranty funds receivable or on deposit 0 0 0 0 20. Electronic data processing equipment and software 0 0 0 0 21. Furniture and equipment, including health care delivery assets 0 0 0 0 22. Net adjustment in assets and liabilities due to foreign exchange rates 0 0 0 0 23. Receivables from parent, subsidiaries and affiliates 0 0 0 0 0 24. Health care (\$	17.									
18.2 Net deferred tax asset				0						
19. Guaranty funds receivable or on deposit	18.2	Net deferred tax asset								
20. Electronic data processing equipment and software	19.	Guaranty funds receivable or on deposit	0			0				
21. Furniture and equipment, including health care delivery assets	20.	Electronic data processing equipment and software	0		0	0				
22. Net adjustment in assets and liabilities due to foreign exchange rates 0 0 0 23. Receivables from parent, subsidiaries and affiliates 0 0 0 24. Health care (\$ 1,650,129) and other amounts receivable 1,650,507 378 1,650,129 1,202 25. Aggregate write-ins for other than invested assets 10,099 0 10,099 38 26. Total assets excluding Separate Accounts, Segregated Accounts and Protected Cell Accounts (Lines 12 to 25) 51,062,379 64,245 50,998,134 45,835 27. From Separate Accounts, Segregated Accounts and Protected Cell Accounts 51,062,379 64,245 50,998,134 45,835 28. Total (Lines 26 and 27) 51,062,379 64,245 50,998,134 45,835 1101.	21.									
23. Receivables from parent, subsidiaries and affiliates 0 0 0 24. Health care (\$ 1,650,129) and other amounts receivable 1,650,507 378 1,650,129 1,202 25. Aggregate write-ins for other than invested assets 10,099 0 10,099 38 26. Total assets excluding Separate Accounts, Segregated Accounts and Protected Cell Accounts (Lines 12 to 25) 51,062,379 64,245 50,998,134 45,835 27. From Separate Accounts, Segregated Accounts and Protected Cell Accounts 51,062,379 64,245 50,998,134 45,835 28. Total (Lines 26 and 27) 51,062,379 64,245 50,998,134 45,835 1101. 1102. 1103 1104 1104 1104 1105 1104 1105 1104 1104 1103 1104 1104 1104 1104 1104 1104 1104 1104 1105 1104 1104 1105 1104 1104 1104 1104 1105 1104 1104 1105 1104 1106 1106 1106 1106 1106 1106 1106 1106 1106 1106 1106 1106 1106		(\$	0	0	0	0				
23. Receivables from parent, subsidiaries and affiliates 0 0 0 24. Health care (\$ 1,650,129) and other amounts receivable 1,650,507 378 1,650,129 1,202 25. Aggregate write-ins for other than invested assets 10,099 0 10,099 38 26. Total assets excluding Separate Accounts, Segregated Accounts and Protected Cell Accounts (Lines 12 to 25) 51,062,379 64,245 50,998,134 45,835 27. From Separate Accounts, Segregated Accounts and Protected Cell Accounts 51,062,379 64,245 50,998,134 45,835 28. Total (Lines 26 and 27) 51,062,379 64,245 50,998,134 45,835 1101. 1102. 1103 1104 1104 1104 1105 1104 1105 1104 1104 1103 1104 1104 1104 1104 1104 1104 1104 1104 1105 1104 1104 1105 1104 1104 1104 1104 1105 1104 1104 1105 1104 1106 1106 1106 1106 1106 1106 1106 1106 1106 1106 1106 1106 1106	22.	Net adjustment in assets and liabilities due to foreign exchange rates	0	0	0	0				
24. Health care (\$		Receivables from parent, subsidiaries and affiliates	0	0	0	0				
26. Total assets excluding Separate Accounts, Segregated Accounts and Protected Cell Accounts (Lines 12 to 25). 51,062,379 .64,245 .50,998,134 .45,838 27. From Separate Accounts, Segregated Accounts and Protected Cell Accounts	24.				1,650,129	1,202,225				
Protected Cell Accounts (Lines 12 to 25)	25.	Aggregate write-ins for other than invested assets		0						
Accounts	26.	Total assets excluding Separate Accounts, Segregated Accounts and Protected Cell Accounts (Lines 12 to 25)								
28. Total (Lines 26 and 27) 51,062,379 64,245 50,998,134 45,835 DETAILS OF WRITE-INS	27.				0	0				
1101.	28.	Total (Lines 26 and 27)	51,062,379	64,245	50,998,134	45,839,992				
1102.		DETAILS OF WRITE-INS								
1102.	1101.									
1103.										
1198. Summary of remaining write-ins for Line 11 from overflow page 0 0 0 1199. Totals (Lines 1101 through 1103 plus 1198)(Line 11 above) 0 0 0 0 2501. Current state income tax receivable										
1199. Totals (Lines 1101 through 1103 plus 1198)(Line 11 above) 0 0 0 2501. Current state income tax receivable		Summary of remaining write-ins for Line 11 from overflow page	0	0	0	0				
2501. Current state income tax receivable	<u>1199</u> .		0	0	0	0				
	2501.			0						
2502.	2502.									
2503.	2503.									
2598. Summary of remaining write-ins for Line 25 from overflow page	2598.	Summary of remaining write-ins for Line 25 from overflow page	0	0	0	0				
2599. Totals (Lines 2501 through 2503 plus 2598)(Line 25 above) 10,099 0 10,099 39	2599.	Totals (Lines 2501 through 2503 plus 2598)(Line 25 above)	10,099	0	10,099	39,994				

ASSETS

LIABILITIES, CAPITAL AND SURPLUS

			Current Period		Prior Year
		1	2	3	4
		Covered	Uncovered	Total	Total
1.	Claims unpaid (less \$				
2.	Accrued medical incentive pool and bonus amounts				
3.	Unpaid claims adjustment expenses				
4.	Aggregate health policy reserves, including the liability of				
		2 700 251		2 700 251	4 007 444
-	Aggregate life policy reserves				
5.	Property/casualty unearned premium reserve				
6.					0
7.	Aggregate health claim reserves				
8.	Premiums received in advance				
9.	General expenses due or accrued			1,788	1,246
10.1	Current federal and foreign income tax payable and interest thereon				•
	(including \$ on realized gains (losses))				0
	Net deferred tax liability				0
11.	Ceded reinsurance premiums payable				0
12.	Amounts withheld or retained for the account of others				0
13.	Remittances and items not allocated	0		0	
14.	Borrowed money (including \$ current) and				
	interest thereon \$ (including				
	\$				
15.	Amounts due to parent, subsidiaries and affiliates				
16.	Derivatives				0
17.	Payable for securities				0
18.	Payable for securities lending	0		0	0
19.	Funds held under reinsurance treaties (with \$				
	authorized reinsurers, \$				
	reinsurers and \$				121,051
20.	Reinsurance in unauthorized and certified (\$				
	companies				
21.	Net adjustments in assets and liabilities due to foreign exchange rates				0
22.	Liability for amounts held under uninsured plans	2,824,977		2,824,977	1,030,889
23.	Aggregate write-ins for other liabilities (including \$				_
	current)				0
	Total liabilities (Lines 1 to 23)				
25.	Aggregate write-ins for special surplus funds			0	0
26.	Common capital stock				1,000,000
27.	Preferred capital stock				0
28.	Gross paid in and contributed surplus				
29.	Surplus notes				0
30.	Aggregate write-ins for other than special surplus funds				0
31.	Unassigned funds (surplus)	XXX	XXX	14,870,513	
32.	Less treasury stock, at cost:				
	32.1 shares common (value included in Line 26				
	\$	XXX	XXX	0	0
	32.2 shares preferred (value included in Line 27				
	\$				0
33.	Total capital and surplus (Lines 25 to 31 minus Line 32)				
34.	Total liabilities, capital and surplus (Lines 24 and 33)	XXX	XXX	50,998,134	45,839,992
	DETAILS OF WRITE-INS				
2301.					
2302.					
2303.				-	
2398.	Summary of remaining write-ins for Line 23 from overflow page			0	0
2399.	Totals (Lines 2301 through 2303 plus 2398)(Line 23 above)	0	0	0	0
2501.					
2502.					
2503.					
2598.	Summary of remaining write-ins for Line 25 from overflow page	XXX	XXX	0	0
2599.	Totals (Lines 2501 through 2503 plus 2598)(Line 25 above)	XXX	XXX	0	0
3001.		xxx	XXX		
3002.					
3003.					
3098.	Summary of remaining write-ins for Line 30 from overflow page			0	0
3099.	Totals (Lines 3001 through 3003 plus 3098)(Line 30 above)	XXX	XXX	0	0

STATEMENT OF REVENUE AND EXPENSES

	STATEMENT OF REV	Current Year To Date		Prior Year To Date	Prior Year Ended December 31
		1 Uncovered	2 Total	3 Total	4 Total
1.	Member Months				
2.	Net premium income (including \$ non-health				
	premium income)				
3.	Change in unearned premium reserves and reserve for rate credits			(1,697)	1, 194,654
4.	Fee-for-service (net of \$ medical expenses)				0
5.	Risk revenue				0
6.	Aggregate write-ins for other health care related revenues			0	0
7.	Aggregate write-ins for other non-health revenues			0	0
8.	Total revenues (Lines 2 to 7)				
	Hospital and Medical:				
9.	Hospital/medical benefits				
10.	Other professional services		1,266,175		
11.	Outside referrals				
12.	Emergency room and out-of-area		1,454,109		4,673,242
13.	Prescription drugs		5,441,537		
14.	Aggregate write-ins for other hospital and medical	0	0	0	0
15.	Incentive pool, withhold adjustments and bonus amounts		1,219,983		3,013,549
16.	Subtotal (Lines 9 to 15)	1,543,223			
	Less:				
17.	Net reinsurance recoveries				1,207,903
18.	Total hospital and medical (Lines 16 minus 17)	1,543,223			
19.	Non-health claims (net)		0		
20.	Claims adjustment expenses, including \$				
	containment expenses				
21.	General administrative expenses				
22.	Increase in reserves for life and accident and health contracts				
	(including \$ increase in reserves for life only)	0	(220,709)	(86,403)	
23.	Total underwriting deductions (Lines 18 through 22)	1,543,223			
24.	Net underwriting gain or (loss) (Lines 8 minus 23)	XXX	1,802,390		4,488,148
25.	Net investment income earned				
26.	Net realized capital gains (losses) less capital gains tax of				
	\$				
27.	Net investment gains (losses) (Lines 25 plus 26)		(232,536)		
28.	Net gain or (loss) from agents' or premium balances charged off [(amount recovered \$				
	(amount charged off \$		0		0
29.	Aggregate write-ins for other income or expenses	0	0	0	0
30.	Net income or (loss) after capital gains tax and before all other federal				
	income taxes (Lines 24 plus 27 plus 28 plus 29)				
31.	Federal and foreign income taxes incurred		,		
32.	Net income (loss) (Lines 30 minus 31)	XXX	1,261,611	2,604,436	4,318,510
	DETAILS OF WRITE-INS				
0601.		XXX			
0602.		XXX			
0603.					
0698.	Summary of remaining write-ins for Line 6 from overflow page	XXX	0	0	0
0699.	Totals (Lines 0601 through 0603 plus 0698)(Line 6 above)	XXX	0	0	0
0701.		XXX			
0702.					
0703.					
0798.	Summary of remaining write-ins for Line 7 from overflow page		0	0	0
0799.	Totals (Lines 0701 through 0703 plus 0798)(Line 7 above)	XXX	0	0	0
1401.					
1402.					
1403					
		0			^
1498.	Summary of remaining write-ins for Line 14 from overflow page		0		0
1499.	Totals (Lines 1401 through 1403 plus 1498)(Line 14 above)	0	0	0	0
2901.					
2902.					
2903					
2998.	Summary of remaining write-ins for Line 29 from overflow page	0	0	0	0
2999.	Totals (Lines 2901 through 2903 plus 2998)(Line 29 above)	0	0	0	0

STATEMENT OF REVENUE AND EXPENSES (Continued)

	STATEMENT OF REVENUE AND EX	FLINGLO		/
		1 Current Year to Date	2 Prior Year to Date	3 Prior Year Ended December 31
	CAPITAL AND SURPLUS ACCOUNT			
33.	Capital and surplus prior reporting year	23,312,636	22,004,213	
34.	Net income or (loss) from Line 32	1,261,611	2,604,436	4,318,510
35.	Change in valuation basis of aggregate policy and claim reserves			0
36.	Change in net unrealized capital gains (losses) less capital gains tax of \$	13,005		(156,197)
37.	Change in net unrealized foreign exchange capital gain or (loss)			0
38.	Change in net deferred income tax			(91,249)
39.	Change in nonadmitted assets	(20,124)		
40	Change in unauthorized and certified reinsurance			(1,271)
41.	Change in treasury stock			
42.	Change in surplus notes			0
43.	Cumulative effect of changes in accounting principles	0		0
44.	Capital Changes:			
	44.1 Paid in			0
	44.2 Transferred from surplus (Stock Dividend)			
	44.3 Transferred to surplus			0
45.	Surplus adjustments:			
	45.1 Paid in	0	0	0
	45.2 Transferred to capital (Stock Dividend)			0
	45.3 Transferred from capital			0
46.	Dividends to stockholders			(3,300,000)
47.	Aggregate write-ins for gains or (losses) in surplus			0
48.	Net change in capital & surplus (Lines 34 to 47)			
49.	Capital and surplus end of reporting period (Line 33 plus 48)	24,570,513	25,161,245	23,312,636
	DETAILS OF WRITE-INS			
4701.	· · · · · · · · · · · · · · · · · · ·			
4702.				
4703.	Cummon of compining write ine for Line 47 from quartery page			
4798.	Summary of remaining write-ins for Line 47 from overflow page			0
4799.	Totals (Lines 4701 through 4703 plus 4798)(Line 47 above)	0	0	0

CASH FLOW

		1 Current Year	2 Prior Year	3 Prior Year Ended
	-	To Date	To Date	December 31
	Cash from Operations			
1.	Premiums collected net of reinsurance			
2.	Net investment income			
3.	Miscellaneous income	0	0	0
4.	Total (Lines 1 to 3)	37,416,656	30,783,646	131,260,689
5.	Benefit and loss related payments			
6.	Net transfers to Separate Accounts, Segregated Accounts and Protected Cell Accounts			
7.	Commissions, expenses paid and aggregate write-ins for deductions	2,696,505	1,380,467	
8.	Dividends paid to policyholders			
9.	Federal and foreign income taxes paid (recovered) net of \$ tax on capital			
	gains (losses)	0	1,694,443	2,295,705
10.	Total (Lines 5 through 9)	33,656,091	28,100,527	123,111,738
11.	Net cash from operations (Line 4 minus Line 10)	3,760,565	2,683,119	8,148,951
	Cash from Investments			
12.	Proceeds from investments sold, matured or repaid:			
	12.1 Bonds	1,317,047		
	12.2 Stocks	0	0	
	12.3 Mortgage loans		0	
	12.4 Real estate		0	
	12.5 Other invested assets		0	
	12.6 Net gains or (losses) on cash, cash equivalents and short-term investments		(3)	
	12.7 Miscellaneous proceeds	0	500,000	(
	12.8 Total investment proceeds (Lines 12.1 to 12.7)	1,317,056	1,999,997	.9,999,859
13.	Cost of investments acquired (long-term only):	, , , , , , , , , , , , , , , , , , , ,	,,.	,,
	13.1 Bonds	1 001 400	3 280 615	15 147 337
	13.2 Stocks			(
	13.3 Mortgage loans		0	
	13.4 Real estate	0	0	(
	13.5 Other invested assets			
	13.6 Miscellaneous applications	0	0	(
	13.7 Total investments acquired (Lines 13.1 to 13.6)	2,991,540	3,280,615	15,147,337
14.	Net increase (or decrease) in contract loans and premium notes	0	0,200,010	
15.	Net cash from investments (Line 12.8 minus Line 13.7 and Line 14)	(1,674,484)	(1,280,618)	(5,147,478
16.	Cash from Financing and Miscellaneous Sources Cash provided (applied):			
	16.1 Surplus notes, capital notes	0	0	
	16.2 Capital and paid in surplus, less treasury stock		0	
	16.3 Borrowed funds			
	16.4 Net deposits on deposit-type contracts and other insurance liabilities			
	16.5 Dividends to stockholders		.0	
	16.6 Other cash provided (applied)	(800,060)	(759,443)	
17.	Net cash from financing and miscellaneous sources (Line 16.1 through Line 16.4 minus Line 16.5			
	plus Line 16.6)	(800,060)	(759,443)	(3,183,829
	RECONCILIATION OF CASH, CASH EQUIVALENTS AND SHORT-TERM INVESTMENTS			
18.		1,286,021		(182,356
19.	Cash, cash equivalents and short-term investments:			
	19.1 Beginning of year		9,051,710	
	19.2 End of period (Line 18 plus Line 19.1)	10,155,375	9,694,768	8,869,354
	upplemental disclosures of cash flow information for non-cash transactions:			
20 00	01. Non-cash investment exchanges	0	0	

EXHIBIT OF PREMIUMS, ENROLLMENT AND UTILIZATION

	1	Compre (Hospital &	hensive & Medical)	4	5	6	7	8	9	10
	Total	2 Individual	3 Group	Medicare Supplement	Vision Only	Dental Only	Federal Employees Health Benefit Plan	Title XVIII Medicare	Title XIX Medicaid	Other
Total Members at end of:										
1. Prior Year		0		0	0	0	0	14,447	0	
2. First Quarter		0		0	0	0	0		0	
3. Second Quarter	0	0	0	0	0	0	0	0	0	
4. Third Quarter	0	0	0	0	0	0	0	0	0	
5. Current Year	0	0	0	0	0	0	0	0	0	
6. Current Year Member Months	48,520	0	2,259	0	0	0	0	46,261	0	
Total Member Ambulatory Encounters for Period:										
7 Physician		0		0	0	0	0		0	
8. Non-Physician		0	1,660	0	0	0	0	86,075	0	
9. Total	174,955	0	3,300	0	0	0	0	171,655	0	
10. Hospital Patient Days Incurred	2,059	0	42	0	0	0	0	2,017	0	
11. Number of Inpatient Admissions	270	0	5	0	0	0	0	265	0	
12. Health Premiums Written (a)		0	1,268,345	0	0	0	0		0	
13. Life Premiums Direct	0	0	0	0	0	0	0	0	0	
14. Property/Casualty Premiums Written	0	0	0	0	0	0	0	0	0	
15. Health Premiums Earned		0	1,268,270	0	0	0	0		0	
16. Property/Casualty Premiums Earned	0	0	0	0	0	0	0	0	0	
17. Amount Paid for Provision of Health Care Services		(22)		0	0	0	0		0	
 Amount Incurred for Provision of Health Care Services For health premiums written: amount of Medicare Title XVIII exempt from state taxes or fees \$ 	33,911,248	(22)	848,365	0	0	0	0	33,062,905	0	

7

CLAIMS UNPAID AND INCENTIVE POOL, WITHHOLD AND BONUS (Reported and Unreported)

1 Account 2 1 - 30 Days 3 31 - 60 Days 4 61 - 90 Days 9 1 - 120 Days 0 9 - 120 Day	Aging Analysis of Unpaid Claims									
Claims Unpaid (Reported) Image:	1	2		4	5	6	7			
239999 Agregate accounts not individually listed-uncovered 2.7.1 2.7.8 9 (3) 9 2.5.08 239999 Agregate accounts not individually listed-uncovered 2.8.7.8 4.7.8 11 (4) 1.8.7 2.8.5.8 2039999 Agregate accounts not individually listed-uncovered 2.8.9.8 4.7.8 11 (4) 1.8.7 2.8.5.8 2039999 Jagregate accounts not individually listed-uncovered 2.8.9.8 4.7.8 11 (4) 1.8.7 2.8.5.8 2039999 Jagregate accounts not individually listed-uncovered 2.8.5.8 4.7.8 11 (4) 1.8.7 2.8.5.8 2039999 Jagregate accounts not individually listed-uncovered 2.8.5.8 4.7.8 11 (4) 1.8.7 2.8.5.8 2039999 Jagregate accounts not individually listed-uncovered 2.8.5.8 4.7.8 11 (4) 1.8.7 2.8.5.8 2039999 Jagregate accounts not individually listed-uncovered 2.8.5.8 4.7.8 11 (4) 1.8.7 2.8.5.8 2039999 Jagregate accounts not individually listed-uncovered 1.8.7 13.8.18.3 13.8.18.3 13.8.18.3 13.9.7.28 13.9.7.28 13.9.7.28 13.9.7.28		1 - 30 Days	31 - 60 Days	61 - 90 Days	91 - 120 Days	Over 120 Days	Total			
239999 Agregate accounts not individually listed-uncovered 2.7.1 2.7.8 9 (3) 9 2.5.08 239999 Agregate accounts not individually listed-uncovered 2.8.7.8 4.7.8 11 (4) 1.8.7 2.8.5.8 2039999 Agregate accounts not individually listed-uncovered 2.8.9.8 4.7.8 11 (4) 1.8.7 2.8.5.8 2039999 Jagregate accounts not individually listed-uncovered 2.8.9.8 4.7.8 11 (4) 1.8.7 2.8.5.8 2039999 Jagregate accounts not individually listed-uncovered 2.8.5.8 4.7.8 11 (4) 1.8.7 2.8.5.8 2039999 Jagregate accounts not individually listed-uncovered 2.8.5.8 4.7.8 11 (4) 1.8.7 2.8.5.8 2039999 Jagregate accounts not individually listed-uncovered 2.8.5.8 4.7.8 11 (4) 1.8.7 2.8.5.8 2039999 Jagregate accounts not individually listed-uncovered 2.8.5.8 4.7.8 11 (4) 1.8.7 2.8.5.8 2039999 Jagregate accounts not individually listed-uncovered 1.8.7 13.8.18.3 13.8.18.3 13.8.18.3 13.9.7.28 13.9.7.28 13.9.7.28 13.9.7.28	Claims Unpaid (Reported)									
039999 Aggregate accounts not individually listed-covered 1,740 2,640,571 049999 Subtotals 2,620,989 42,726 171 (64) 1,837 2,665,659 0599999 Unreported claims and other claim reserves 0 0 1,837 2,665,659 0699999 Total amounts withheld 0 0 1,837 1,831 0 0799999 Total claims unpaid 0 1										
039999 Aggregate accounts not individually listed-covered 1,740 2,640,571 049999 Subtotals 2,620,989 42,726 171 (64) 1,837 2,665,659 0599999 Unreported claims and other claim reserves 0 0 1,837 2,665,659 0699999 Total amounts withheld 0 0 1,837 1,831 0 0799999 Total claims unpaid 0 1										
039999 Aggregate accounts not individually listed-covered 1,740 2,640,571 049999 Subtotals 2,620,989 42,726 171 (64) 1,837 2,665,659 0599999 Unreported claims and other claim reserves 0 0 1,837 2,665,659 0699999 Total amounts withheld 0 0 1,837 1,831 0 0799999 Total claims unpaid 0 1										
039999 Aggregate accounts not individually listed-covered 1,740 2,640,571 049999 Subtotals 2,620,989 42,726 171 (64) 1,837 2,665,659 0599999 Unreported claims and other claim reserves 0 0 1,837 2,665,659 0699999 Total amounts withheld 0 0 1,837 1,831 0 0799999 Total claims unpaid 0 1										
039999 Aggregate accounts not individually listed-covered 1,740 2,640,571 049999 Subtotals 2,620,989 42,726 171 (64) 1,837 2,665,659 0599999 Unreported claims and other claim reserves 0 0 1,837 2,665,659 0699999 Total amounts withheld 0 0 1,837 1,831 0 0799999 Total claims unpaid 0 1										
039999 Aggregate accounts not individually listed-covered 1,740 2,640,571 049999 Subtotals 2,620,989 42,726 171 (64) 1,837 2,665,659 0599999 Unreported claims and other claim reserves 0 0 1,837 2,665,659 0699999 Total amounts withheld 0 0 1,837 1,831 0 0799999 Total claims unpaid 0 1										
039999 Aggregate accounts not individually listed-covered 1,740 2,640,571 049999 Subtotals 2,620,989 42,726 171 (64) 1,837 2,665,659 0599999 Unreported claims and other claim reserves 0 0 1,837 2,665,659 0699999 Total amounts withheld 0 0 1,837 1,831 0 0799999 Total claims unpaid 0 1										
039999 Aggregate accounts not individually listed-covered 1,740 2,640,571 049999 Subtotals 2,620,989 42,726 171 (64) 1,837 2,665,659 0599999 Unreported claims and other claim reserves 0 0 1,837 2,665,659 0699999 Total amounts withheld 0 0 1,837 1,831 0 0799999 Total claims unpaid 0 1										
039999 Aggregate accounts not individually listed-covered 1,740 2,640,571 049999 Subtotals 2,620,989 42,726 171 (64) 1,837 2,665,659 0599999 Unreported claims and other claim reserves 0 0 1,837 2,665,659 0699999 Total amounts withheld 0 0 1,837 1,831 0 0799999 Total claims unpaid 0 1										
039999 Aggregate accounts not individually listed-covered 1,740 2,640,571 049999 Subtotals 2,620,989 42,726 171 (64) 1,837 2,665,659 0599999 Unreported claims and other claim reserves 0 0 1,837 2,665,659 0699999 Total amounts withheld 0 0 1,837 1,831 0 0799999 Total claims unpaid 0 1										
039999 Aggregate accounts not individually listed-covered 1,740 2,640,571 049999 Subtotals 2,620,989 42,726 171 (64) 1,837 2,665,659 0599999 Unreported claims and other claim reserves 0 0 1,837 2,665,659 0699999 Total amounts withheld 0 0 1,837 1,831 0 0799999 Total claims unpaid 0 1										
039999 Aggregate accounts not individually listed-covered 1,740 2,640,571 049999 Subtotals 2,620,989 42,726 171 (64) 1,837 2,665,659 0599999 Unreported claims and other claim reserves 0 0 1,837 2,665,659 0699999 Total amounts withheld 0 0 1,837 1,831 0 0799999 Total claims unpaid 0 1										
039999 Aggregate accounts not individually listed-covered 1,740 2,640,571 049999 Subtotals 2,620,989 42,726 171 (64) 1,837 2,665,659 0599999 Unreported claims and other claim reserves 0 0 1,837 2,665,659 0699999 Total amounts withheld 0 0 1,837 1,831 0 0799999 Total claims unpaid 0 1										
039999 Aggregate accounts not individually listed-covered 1,740 2,640,571 049999 Subtotals 2,620,989 42,726 171 (64) 1,837 2,665,659 0599999 Unreported claims and other claim reserves 0 0 1,837 2,665,659 0699999 Total amounts withheld 0 0 1,837 1,831 0 0799999 Total claims unpaid 0 1										
039999 Aggregate accounts not individually listed-covered 1,740 2,640,571 049999 Subtotals 2,620,989 42,726 171 (64) 1,837 2,665,659 0599999 Unreported claims and other claim reserves 0 0 1,837 2,665,659 0699999 Total amounts withheld 0 0 1,837 1,831 0 0799999 Total claims unpaid 0 1										
039999 Aggregate accounts not individually listed-covered 1,740 2,640,571 049999 Subtotals 2,620,989 42,726 171 (64) 1,837 2,665,659 0599999 Unreported claims and other claim reserves 0 0 1,837 2,665,659 0699999 Total amounts withheld 0 0 1,837 1,831 0 0799999 Total claims unpaid 0 1										
039999 Aggregate accounts not individually listed-covered 1,740 2,640,571 049999 Subtotals 2,620,989 42,726 171 (64) 1,837 2,665,659 0599999 Unreported claims and other claim reserves 0 0 1,837 2,665,659 0699999 Total amounts withheld 0 0 1,837 1,831 0 0799999 Total claims unpaid 0 1										
039999 Aggregate accounts not individually listed-covered 1,740 2,640,571 049999 Subtotals 2,620,989 42,726 171 (64) 1,837 2,665,659 0599999 Unreported claims and other claim reserves 0 0 1,837 2,665,659 0699999 Total amounts withheld 0 0 1,837 1,831 0 0799999 Total claims unpaid 0 1										
039999 Aggregate accounts not individually listed-covered 1,740 2,640,571 049999 Subtotals 2,620,989 42,726 171 (64) 1,837 2,665,659 0599999 Unreported claims and other claim reserves 0 0 1,837 2,665,659 0699999 Total amounts withheld 0 0 1,837 1,831 0 0799999 Total claims unpaid 0 1										
039999 Aggregate accounts not individually listed-covered 1,740 2,640,571 049999 Subtotals 2,620,989 42,726 171 (64) 1,837 2,665,659 0599999 Unreported claims and other claim reserves 0 0 1,837 2,665,659 0699999 Total amounts withheld 0 0 1,837 1,831 0 0799999 Total claims unpaid 0 1										
049999 Subtotals 2,620,989 42,726 171 (64) 1,837 2,665,659 059999 Unreported claims and other claim reserves 0 13,131,631 13,131,631 0 0699999 Total amounts withheld 0 5 5 5 5 0 0799999 Total claims unpaid 0 5 5 5 5 13,131,631	0299999 Aggregate accounts not individually listed-uncovered	22,721	2,264	9	(3)	97				
0599999 Unreported claims and other claim reserves 13, 131, 631 0699999 Total amounts withheld 0 0799999 Total claims unpaid 15, 797, 290	0399999 Aggregate accounts not individually listed-covered	2,598,268	40,462	162	(61)	1,740				
0699999 Total amounts withheld 0 0799999 Total claims unpaid 15,797,290	0499999 Subtotals	2,620,989	42,726	171	(64)	1,837	2,665,659			
0699999 Total amounts withheld 0 0799999 Total claims unpaid 15,797,290	0599999 Unreported claims and other claim reserves						13, 131, 631			
	0699999 Total amounts withheld						0			
	0799999 Total claims unpaid						15,797,290			
	0899999 Accrued medical incentive pool and bonus amounts						2,048,351			

UNDERWRITING AND INVESTMENT EXHIBIT

ANALYSIS OF CLAIMS UNPAID - PRIOR YEAR - NET OF REINSURANCE

		Claims Paid L			5	6
	Year to		End of Curr			
	1 On	2	3 On	4		Estimated Claim Reserve and
	Claims Incurred Prior	On	Claims Unpaid	On	Claims Incurred in	Claim Liability
Line of Business	to January 1 of Current Year	Claims Incurred During the Year	Dec. 31 of Prior Year	Claims Incurred During the Year	Prior Years (Columns 1 + 3)	December 31 of Prior Year
Line of Business	Current rear	During the real	of Prior rear	During the Year	(Colultins 1 + 3)	Phot real
1. Comprehensive (hospital and medical)						
2. Medicare Supplement	0	0	0	0	0	0
3. Dental Only	0	0	0	0	0	0
4. Vision Only	0	0	0	0	0	0
5. Federal Employees Health Benefits Plan	0	0	0	0	0	0
6. Title XVIII - Medicare			1,028,401			
7 Title XIX - Medicaid	0	0	0	0	0	0
8. Other health	0	0	0	0	0	0
9. Health subtotal (Lines 1 to 8)			1,074,377	14,469,407	7,818,634	
10. Healthcare receivables (a)	0	1,650,507	0	0	0	
11. Other non-health	0	0	0	0	0	0
12. Medical incentive pools and bonus amounts		1,505,412	1,546,604			2,872,875
13. Totals (Lines 9-10+11+12)	7,283,352	22,025,727	2,620,981	14,971,154	9,904,333	13,338,758

(a) Excludes \$ loans or advances to providers not yet expensed.

1. Summary of Significant Accounting Policies and Going Concern

A. Accounting Practices

The accompanying statutory financial statements of Aetna Health Inc. (a Maine corporation) ("the Company"), indirectly a wholly-owned subsidiary of CVS Health Corporation ("CVS Health"), have been prepared in conformity with accounting practices prescribed or permitted by the Maine Department of Professional and Financial Regulation, Bureau of Insurance ("Maine Department") ("Maine Accounting Practices"). The Maine Department recognizes only statutory accounting practices prescribed or permitted by the State of Maine for determining and reporting the financial condition and results of operations of an insurance company, which include accounting practices and procedures adopted by the National Association of Insurance Commissioners' ("NAIC") *Accounting Practices and Procedures Manual* ("NAIC SAP").

A reconciliation of the Company's net income and surplus between NAIC SAP and practices prescribed and permitted by the State of Maine for the periods ended March 31, 2022 and December 31, 2021 is as follows:

		SSAP #	F/S Page	F/S Line #	2022		2021
NET IN	NCOME						
(1)	Aetna Health Inc. (a Maine corporation) State basis (Page 4, Line 32, Columns 2 & 4)	XXX	XXX	XXX	\$ 1,261,611	\$	4,318,510
(2)	State Prescribed Practices that are an increase/(decrease) from NAIC SAP:						
(3)	State Permitted Practices that are an increase/(decrease) from NAIC SAP:						
(4)	Net Income NAIC SAP (1-2-3=4)	XXX	XXX	XXX	\$ 1,261,611	\$	4,318,510
SURPI	JUS						
(5)	Aetna Health Inc. (a Maine corporation) State basis (Page 3, Line 33, Columns 3 & 4)	XXX	XXX	XXX	\$ 24,570,513	\$	23,312,636
(6)	State Prescribed Practices that are an increase/(decrease) from NAIC SAP:						
(7)	State Permitted Practices that are an increase/(decrease) from NAIC SAP:						
(8)	Statutory Surplus NAIC SAP (5-6-7=8)	XXX	XXX	XXX	\$ 24,570,513	\$	23,312,636

B. Use of Estimates in the Preparation of the Financial Statements

The preparation of these financial statements in conformity with Maine Accounting Practices requires management to make estimates and assumptions that affect the reported amounts of assets and liabilities and revenues and expenses. Actual results could differ from those estimates.

C. Accounting Policies

The Company applies the following significant accounting policies:

- (1) No significant change.
- (2) Bonds

Bonds, which include special deposits, are carried at amortized cost except for those bonds with an NAIC designation of 3 through 6, which are carried at the lower of amortized cost or fair value. The amount carried at fair value is not material to the financial statements. Bond premiums and discounts are amortized using the scientific interest method. When quoted prices in active markets for identical assets are available, the Company uses these quoted market prices to determine the fair value of bonds. This is used primarily for U.S. government securities. In other cases where a quoted market price for identical assets in an active market is either not available or not observable, the Company estimates fair values using valuation methodologies based on available and observable market information or by using a matrix pricing model. If quoted market prices are not available, the Company determines fair value using broker quotes or an internal analysis of each investment's financial performance and cash flow projections. The Company had no investments where fair value was determined using broker quotes or an internal analysis of financial performance and cash flow projections at, March 31, 2022,. Bonds include all investments whose maturity is greater than one year when purchased. All adjustments between amortized cost and carrying value are reflected in unrealized capital gains and losses and are reported as direct adjustments to surplus.

Bonds are recorded as purchases or sales on the trade date.

The Company periodically reviews its bonds to determine whether a decline in fair value below the carrying value is otherthan-temporary. For bonds, other than loan-backed and structured securities ("LB&SS") discussed in Note 1C. (6) below, an other-than-temporary impairment ("OTTI") shall be recorded if it is probable that the Company will be unable to collect all amounts due according to the contractual terms in effect at the date of acquisition. Declines deemed to be OTTI in the cost basis are recognized as realized capital losses. Yield-related impairments are deemed other-than-temporary when the Company intends to sell an investment at the reporting date before recovery of the cost of the investment.

The Company analyzes all relevant facts and circumstances for each investment when performing its analysis to determine whether an OTTI exists. Among the factors considered in evaluating whether a decline is other-than-temporary, management considers whether the decline in fair value results from a change in the quality of the investment security itself, whether the decline results from a downward movement in the market as a whole, the prospects for realizing the carrying value of the bond based on the investee's current and short-term prospects for recovery and other factors. The risks inherent in assessing the impairment of an investment include the risk that market factors may differ from the Company's expectations and the risk that facts and circumstances factored into its assessment may change with the passage of time. Unexpected changes to market factors and circumstances that were not present in past reporting periods may result in a current period decision to sell securities that were not other-than-temporarily-impaired in prior reporting periods.

The Company had no Securities Valuation Office-identified investments that are being reported at a different measurement method from the prior year annual statement.

(3) Common Stocks

Common stocks are recorded as purchases or sales on the trade date. Common stocks are carried at fair value. Declines in the cost basis deemed to be OTTI are recognized as realized capital losses.

- (4) through (5): No significant change.
- (6) Loan-Backed and Structured Securities

LB&SS are carried at amortized cost adjusted for unamortized premiums and discounts and are accounted for using the retrospective adjustment method. Premiums and discounts on loan-backed and structured securities are amortized using the scientific method over the estimated remaining term of the securities, adjusted for anticipated prepayments.

For LB&SS, the Company records OTTI when the fair value of the loan-backed or structured security is less than the amortized cost basis at the balance sheet date and (1) the Company intends to sell the investment, or (2) the Company does not have the intent and ability to retain the investment for the time sufficient to recover the amortized cost basis, or (3) the Company does not expect to recover the entire amortized cost basis of the security, even if it does not intend to sell the security and has the intent and ability to hold. If it is determined an OTTI has occurred because of (1) or (2), the amount of the OTTI is equal to the difference between the amortized cost and the fair value of the security at the Balance Sheet date and this difference is recorded as a realized capital loss. If it is determined an OTTI has occurred because of (3), the amount of the OTTI is equal to the difference between the amortized cost and the present value of cash flows expected to be collected, discounted at the loan-backed or structured security's effective interest rate and this difference is also accounted for as a realized capital loss.

- (7) through (20): No significant change.
- D. Going Concern

As of May 11, 2022, management evaluated whether there are conditions or events, considered in the aggregate, that raise substantial doubt about the Company's ability to continue as a going concern and management has determined that it is not probable that the Company will be unable to meet its obligations as they become due within one year after the financial statements are available to be issued. Management will continuously evaluate the Company's ability to continue as a going concern and will take appropriate action and will make appropriate disclosures if there is any change in any condition or events that would raise substantial doubt about the Company's ability to continue as a going concern.

2. Accounting Changes and Corrections of Errors

The Company did not have any accounting changes or corrections of errors in the period ended March 31, 2022.

3. Business Combinations and Goodwill

No significant change.

4. Discontinued Operations

No significant change.

- 5. Investments
 - A. through C.: No significant change.
 - D. Loan-Backed Securities

- (1) Prepayment assumptions for single class and multi-class mortgage-backed/loan-backed securities were obtained from industry market sources.
- (2) The Company did not recognize any other-than-temporary impairment ("OTTI") on loan-backed and structured securities in which the Company had the (1) intent to sell, (2) did not have the intent and ability to retain for a period of time sufficient to recover the amortized cost basis or (3) present value of cash flows expected to be collected is less than the amortized cost basis of the securities in accordance with Statements of Statutory Accounting Principles ("SSAP") No. 43R, Loan-Backed and Structured Securities ("SSAP No. 43R") at March 31, 2022.
- (3) The Company had no recognized OTTI on loan-backed and structured securities currently held, in which the present value of cash flows expected to be collected is less than the amortized cost basis at the reporting date March 31, 2022.
- 4) The Company's unrealized loss position on loan-backed and structured securities held by the Company at March 31, 2022 is as follows:

a.	The aggregate amount of unrealized losses:	
	1. Less than 12 Months	\$ (45,205)
	2. 12 Months or Longer	
b.	The aggregate related fair value of securities with unrealized losses:	
	1. Less than 12 Months	2,963,726
	2. 12 Months or Longer	_

- (5) The Company has reviewed the loan-backed and structured securities in accordance with SSAP No. 43R in the table above and has concluded that these are performing assets generating investment income to support the needs of the business. Furthermore, the Company has no intention to sell the securities at March 31, 2022 before their cost can be recovered and does have the intent and ability to retain the securities for the time sufficient to recover the amortized cost basis; therefore, no OTTI write-down to fair value was determined to have occurred on these securities.
- E. Dollar Repurchase Agreements and/or Securities Lending Transactions

(1) and (2): No significant change.

- (3) Neither the Company nor its agent has accepted collateral that is permitted by contract or custom to sell or repledge as of March 31, 2022.
- (4) through (7): No significant change.
- F. The Company did not have any repurchase agreements transactions accounted for as secured borrowing at March 31, 2022.
- G. The Company did not have any reverse repurchase agreements transactions accounted for as secured borrowing at March 31, 2022.
- H. The Company did not have any repurchase agreements transactions accounted for as a sale at March 31, 2022.
- I. The Company did not have any reverse repurchase agreements transactions accounted for as a sale at March 31, 2022.

J. through L.: No significant change.

- M. The Company did not have any working capital finance investments at March 31, 2022.
- N. The Company did not have any offsetting and netting of derivative, repurchase and reverse repurchase, and securities borrowing and securities lending assets or liabilities at March 31, 2022.
- O. through Q .: No significant change.
- R. The Company did not participate in any Qualified Cash Pools at March 31, 2022.
- 6. Joint Ventures, Partnerships and Limited Liability Companies

No significant change.

7. Investment Income

No significant change.

8. Derivative Instruments

The Company did not have any derivative instruments at March 31, 2022.

9. Income Taxes

No significant change.

10. Information Concerning Parent, Subsidiaries, Affiliates and Other Related Parties

No significant change.

- 11. <u>Debt</u>
 - A. The Company did not have any items related to debt, including capital notes at March 31, 2022.
 - B. The Company did not have any Federal Home Loan Bank agreements at March 31, 2022.
- 12. <u>Retirement Plans</u>, <u>Deferred Compensation</u>, <u>Postemployment Benefits and Compensated Absences and Other Postretirement</u> Benefit Plans

The Company did not have a retirement plan, deferred compensation plan or other postretirement benefit plan at March 31, 2022.

13. Capital and Surplus, Shareholders' Dividend Restrictions and Quasi-Reorganizations

No significant change.

14. Liabilities, Contingencies and Assessments

No significant change.

15. Leases

No significant change.

16. <u>Information About Financial Instruments with Off-Balance Sheet Risk and Financial Instruments with Concentrations of Credit</u> <u>Risk</u>

No significant change.

- 17. Sale, Transfer and Servicing of Financial Assets and Extinguishments of Liabilities
 - A. Transfers of Receivables Reported as Sales

No significant change.

- B. Transfer and Servicing of Financial Assets
 - (1) No significant change.
 - (2) and (3): The Company did not have any servicing assets or liabilities at March 31, 2022.
 - (4) The Company did not have any securitized financial assets at March 31, 2022.
 - (5) through (7): No significant change.
- C. Wash Sales
 - (1) In the course of the Company's asset management, securities are sold and reacquired within 30 days of the sale date to enhance the Company's yield on its investment portfolio.
 - (2) The Company had no securities sold during the quarter ended March 31, 2022 and reacquired within 30 days of the sale date.
- 18. Gain or Loss to the Reporting Entity from Uninsured Plans and the Uninsured Portion of Partially Insured Plans

No significant change.

19. Direct Premium Written/Produced by Managing General Agents/Third Party Administrators

No significant change.

20. Fair Value Measurements

A.

(1) The Company carries unaffiliated common stocks at fair value in the financial statements. Certain bonds are also valued at the lower of cost or fair value as described in Note 1. The Company's financial instruments carried at fair value in the financial statements at March 31, 2022 is as follows.

Type of Financial Instrument	(Level 1)	(Level 2)	(Level 3)	Net Asset Value (NAV)	Total
Common stocks	\$ 1,948,019	\$ —	\$ —	\$ —	\$ 1,948,019

- (2) There were no material realized and unrealized capital gains, purchases, sales, settlements, or transfers into or out of the Company's Level 3 financial assets during 2022.
- (3) Transfers in and out of all levels are recognized at the end of the reporting period of which the transfer occurred.
- (4) The Company's fair value measurement valuation techniques are described in B. below.
- (5) The Company did not have any derivative instruments at March 31, 2022.
- B. The fair values of these instruments are based on valuations that include inputs that can be classified within one of three levels of a hierarchy. The following are the levels of the hierarchy and a brief description of the type of valuation information ("inputs") that qualifies a financial asset or liability for each level:
 - Level 1 Unadjusted quoted prices for identical assets or liabilities in active markets.

Level 2 - Inputs other than Level 1 that are based on observable market data. These include: quoted prices for similar assets in active markets, quoted prices for identical assets in inactive markets, inputs that are observable that are not prices (such as interest rates and credit risks) and inputs that are derived from or corroborated by observable markets. **Level 3** - Developed from unobservable data, reflecting the Company's own assumptions.

Financial assets and liabilities are classified based upon the lowest level of input that is significant to the valuation. When quoted prices in active markets for identical assets and liabilities are available, the Company uses these quoted market prices to determine the fair value of financial assets and liabilities and classifies these assets and liabilities as Level 1. In other cases where a quoted market price for identical assets and liabilities in an active market is either not available or not observable, the Company estimates fair value using valuation methodologies based on available and observable market information or by using a matrix pricing model. These financial assets and liabilities would then be classified as Level 2. If quoted market prices are not available, the Company determines fair value using broker quotes or an internal analysis of each investment's financial performance and cash flow projections. Thus, financial assets and liabilities may be classified in Level 3 even though there may be some significant inputs that may be observable.

C. The carrying values and estimated fair values of the Company's financial instruments at March 31, 2022 were as follows:

Type of Financial Instrument	Aggregate Fair Value	Admitted Assets	(Level 1)	(Level 2)	(Level 3)	Net Asset Value (NAV)	Not Practicable (Carrying Value)
Bonds, short-term, and cash equivalents	\$ 37,904,963	\$ 39,224,414	\$ 6,696,219	\$ 31,208,744	\$ —	\$	\$
Common stocks	\$ 1,948,019	\$ 1,948,019	\$ 1,948,019	\$ —	\$ —	\$ —	\$ —

In evaluating the Company's management of interest rate and liquidity risk and currency exposures, the fair values of all assets and liabilities should be taken into consideration, not only those presented above.

- D. The Company did not have any financial instruments where it was not practicable to estimate the fair value.
- E. The Company has not elected to use the net asset value practical expedient to fair value to measure its investments.
- 21. Other Items

No significant change.

- 22. Events Subsequent
 - A. Type I Recognized Subsequent Events

Subsequent events have been considered through May 11, 2022 for the statutory statement issued on May 12, 2022.

The Company had no known reportable recognized subsequent events.

B. Type II - Non-Recognized Subsequent Events

Subsequent events have been considered through May 11, 2022 for the statutory statement issued on May 12, 2022.

The Company had no known reportable non-recognized subsequent events.

23. Reinsurance

No significant change.

24. Retrospectively Rated Contracts and Contracts Subject to Redetermination

A. through D.: No significant change.

- E. Risk Sharing Provisions of the Affordable Care Act
 - (1) Did the reporting entity write accident and health insurance premium which is subject to the Affordable Care Act risk sharing provisions (YES/NO)? Yes [X] No []
 - (2) Impact of Risk Sharing Provisions of the Affordable Care Act on Admitted Assets, Liabilities and Revenue for the Current Year:

		AMOUNT
a.	Permanent ACA Risk Adjustment Program	
	Assets	
	1. Premium adjustments receivable due to ACA Risk Adjustment	\$ 86
	Liabilities (including high-risk pool payments)	
	2. Risk adjustment user fees payable for ACA Risk Adjustment	22
	3. Premium adjustments payable due to ACA Risk Adjustment (including high risk pool payments)	13,045
	Operations (Revenue & Expense)	
	4. Reported as revenue in premium for accident and health contracts (written/collected) due to ACA Risk Adjustment	(16,188)
	5. Reported in expenses as ACA risk adjustment user fees (incurred/paid)	3
b.	Transitional ACA Reinsurance Program	
	Assets	
	1. Amounts recoverable for claims paid due to ACA Reinsurance	_
	2. Amounts recoverable for claims unpaid due to ACA Reinsurance (Contra Liability)	_
	3. Amounts receivable relating to uninsured plans for contributions for ACA Reinsurance	_
	Liabilities	
	4. Liabilities for contributions payable due to ACA Reinsurance - not reported as ceded premium	_
	5. Ceded reinsurance premiums payable due to ACA Reinsurance	_
	6. Liabilities for amounts held under uninsured plans contributions for ACA Reinsurance	_
	Operations (Revenue & Expense)	
	7. Ceded reinsurance premiums due to ACA Reinsurance	_
	8. Reinsurance recoveries (income statement) due to ACA Reinsurance payments or expected payments	_
	9. ACA Reinsurance contributions - not reported as ceded premium	_
c.	Temporary ACA Risk Corridors Program	
	Assets	
	1. Accrued retrospective premium due to ACA Risk Corridors	_
	Liabilities	
	2. Reserve for rate credits or policy experience rating refunds due to ACA Risk Corridors	_
	Operations (Revenue & Expense)	
	3. Effect of ACA Risk Corridors on net premium income (paid/received)	_
	4. Effect of ACA Risk Corridors on change in reserves for rate credits	_

(3) Roll forward of prior year ACA risk sharing provisions for the following asset (gross of any nonadmission) and liability balances along with the reasons for adjustments to prior year balance:

	Accrued Du Year on Bu	iring the Prior siness Written	Received or Paid as of the Current Year on Business		Diffe	rences	Adjustments			Unsettled Balances as of the Reporting Date		
		mber 31 of the r Year		e December 31 rior Year	Prior Year Accrued Less Payments (Col 1 - 3)	Prior Year Accrued Less Payments (Col 2 - 4)	To Prior Year Balances	To Prior Year Balances		Cumulative Balance from Prior Years (Col 1 - 3 + 7)	Cumulative Balance from Prior Years (Col 2 - 4 + 8)	
	1	2	3	4	5	6	7	8		9	10	
	Receivable	(Payable)	Receivable	(Payable)	Receivable	(Payable)	Receivable	(Payable)	Ref	Receivable	(Payable)	
a. Permanent ACA Risk Adjustment Program												
1. Premium adjustments receivable (including high risk pool payments)	\$ 3,490	s —	\$ —	\$ —	\$ 3,490	\$ —	\$ (3,490)	\$ —	А	s —	\$ —	
2. Premium adjustments (payable) (including high risk pool premium)	_	260	_	_	_	260	_	10,693	В	_	10,953	
3. Subtotal ACA Permanent Risk Adjustment Program	3,490	260	_	_	3,490	260	(3,490)	10,693			10,953	
b. Transitional ACA Reinsurance Program												
1. Amounts recoverable for claims paid	_	_	_	_	_	_	_	_	С	_	_	
2. Amounts recoverable for claims unpaid (contra liability)	_	_	_	_	_	_	_	_	D	_	_	
3. Amounts receivable relating to uninsured plans	_	_	_	_	_	_	_	_	Е	_	_	
4. Liabilities for contributions payable due to ACA Reinsurance - not reported as ceded premium	_	_	_	_	_	_	_	_	F	_	_	
5. Ceded reinsurance premiums payable	_	_	_	_	_	_	_	_	G	_	_	
6. Liability for amounts held under uninsured plans	_	_	_	_	_	_	_	—	Н	_	_	
7. Subtotal ACA Transitional Reinsurance Program	_	_	_	_	_	_	_	—		_	_	
c. Temporary ACA Risk Corridors Program												
1. Accrued retrospective premium	_	—	_	_	_	_	_	—	Ι	-	—	
2. Reserve for rate credits or policy experience rating refunds	_	_	_	_	_	_	_	—	J	_	_	
3. Subtotal ACA Risk Corridors Program	_		_	_	_	_	_	_		_	_	
d. Total for ACA Risk Sharing Provisions	\$ 3,490	\$ 260	\$ —	\$ —	\$ 3,490	\$ 260	\$ (3,490)	\$ 10,693		\$	\$ 10,953	

Explanations of Adjustments

A. Due to updates to the data available to the Company to calculate the risk adjustment

B. Due to updates to the data available to the Company to calculate the risk adjustment

- C.
- D. E.

G.

Н.

Ι.

J.

(4) There is no roll-forward of Risk Corridor Asset and Liability Balances by Program Benefit Year.

(5) There is no roll-forward of ACA Risk Corridors Receivable as of Reporting Date.

25. Change in Incurred Claims and Claim Adjustment Expenses

- A. Reserves as of December 31, 2021 were \$14,720,893. As of March 31, 2022, \$7,463,257 has been paid for incurred claims and claim adjustment expenses attributable to insured events of prior years. Reserves remaining for prior years are now \$2,620,981 as a result of re-estimation of unpaid claims and claim adjustment expenses. Therefore, there has been a \$4,636,655 favorable prior-year development since December 31, 2021 to March 31, 2022. The decrease is generally the result of ongoing analysis of recent loss development trends. Original estimates are increased or decreased, as additional information becomes known regarding individual claims. Included in this decrease, the Company experienced \$4,307,612 of favorable prior year claim development on retrospectively rated policies. However, the business to which it relates is subject to premium adjustments.
- B. There has been no significant change in the Company's methodologies and assumptions used in calculating the liability for unpaid losses and loss adjustment expenses.
- 26. Intercompany Pooling Arrangements

No significant change.

27. Structured Settlements

No significant change.

28. Health Care Receivables

No significant change.

29. Participating Policies

No significant change.

30. Premium Deficiency Reserves

	March 31, 2022
1. Liability carried for premium deficiency reserves	\$—
2. Date of the most recent evaluation of this liability	3/31/2022
3. Was anticipated investment income utilized in the calculation?	No

31. Anticipated Salvage and Subrogation

No significant change.

GENERAL INTERROGATORIES

PART 1 - COMMON INTERROGATORIES

GENERAL

1.1	Did the reporting entity experience any material transactions requiring the filing of Disclosure of Material Transactions with the State of Domicile, as required by the Model Act?	Yes [] No [X]
1.2	If yes, has the report been filed with the domiciliary state?	Yes [] No []
2.1	Has any change been made during the year of this statement in the charter, by-laws, articles of incorporation, or deed of settlement of the reporting entity?	Yes [] No [X]
2.2	If yes, date of change:	
3.1	Is the reporting entity a member of an Insurance Holding Company System consisting of two or more affiliated persons, one or more of which is an insurer? If yes, complete Schedule Y, Parts 1 and 1A.	Yes [X] No []
3.2	Have there been any substantial changes in the organizational chart since the prior quarter end?	Yes [] No [X]
3.3	If the response to 3.2 is yes, provide a brief description of those changes.	
3.4	Is the reporting entity publicly traded or a member of a publicly traded group?	Yes [X] No []
3.5	If the response to 3.4 is yes, provide the CIK (Central Index Key) code issued by the SEC for the entity/group.	0000064803
4.1	Has the reporting entity been a party to a merger or consolidation during the period covered by this statement?	Yes [] No [X]
4.2	If yes, provide the name of the entity, NAIC Company Code, and state of domicile (use two letter state abbreviation) for any entity that has ceased to exist as a result of the merger or consolidation.	
	1 2 3 Name of Entity NAIC Company Code State of Domicile	
5.	If the reporting entity is subject to a management agreement, including third-party administrator(s), managing general agent(s), attorney- in-fact, or similar agreement, have there been any significant changes regarding the terms of the agreement or principals involved?] No [X] N/A []
6.1	State as of what date the latest financial examination of the reporting entity was made or is being made.	12/31/2020
6.2	State the as of date that the latest financial examination report became available from either the state of domicile or the reporting entity. This date should be the date of the examined balance sheet and not the date the report was completed or released.	12/31/2017
6.3	State as of what date the latest financial examination report became available to other states or the public from either the state of domicile or the reporting entity. This is the release date or completion date of the examination report and not the date of the examination (balance sheet date).	08/09/2019
6.4	By what department or departments?	
6.5	Maine Bureau of Insurance Have all financial statement adjustments within the latest financial examination report been accounted for in a subsequent financial statement filed with Departments?] No [] N/A [X]
6.6	Have all of the recommendations within the latest financial examination report been complied with?	X] No [] N/A []
7.1	Has this reporting entity had any Certificates of Authority, licenses or registrations (including corporate registration, if applicable) suspended or revoked by any governmental entity during the reporting period?	Yes [] No [X]
7.2	If yes, give full information:	
8.1	Is the company a subsidiary of a bank holding company regulated by the Federal Reserve Board?	Yes [] No [X]
8.2	If response to 8.1 is yes, please identify the name of the bank holding company.	
8.3	Is the company affiliated with one or more banks, thrifts or securities firms?	Yes [] No [X]
8.4	If response to 8.3 is yes, please provide below the names and location (city and state of the main office) of any affiliates regulated by a federal regulatory services agency [i.e. the Federal Reserve Board (FRB), the Office of the Comptroller of the Currency (OCC), the Federal Deposit Insurance Corporation (FDIC) and the Securities Exchange Commission (SEC)] and identify the affiliate's primary federal regulator.	

1	2	3	4	5	6
Affiliate Name	Location (City, State)	FRB	000	FDIC	SEC

GENERAL INTERROGATORIES

9.1	 Are the senior officers (principal executive officer, principal financial officer, principal accounting officer or controller, or persons performing similar functions) of the reporting entity subject to a code of ethics, which includes the following standards? (a) Honest and ethical conduct, including the ethical handling of actual or apparent conflicts of interest between personal and professional relationships; (b) Full, fair, accurate, timely and understandable disclosure in the periodic reports required to be filed by the reporting entity; (c) Compliance with applicable governmental laws, rules and regulations; (d) The prompt internal reporting of violations to an appropriate person or persons identified in the code; and (e) Accountability for adherence to the code. 	Yes [X] No []
9.11	If the response to 9.1 is No, please explain:	
9.2 9.21	Has the code of ethics for senior managers been amended? If the response to 9.2 is Yes, provide information related to amendment(s). Revised definition of PII to be included before PHI. When you put PHI first, it makes it seem like PII is a subset of that.	Yes [X] No []
9.3 9.31	Have any provisions of the code of ethics been waived for any of the specified officers? If the response to 9.3 is Yes, provide the nature of any waiver(s).	Yes [] No [X]
	FINANCIAL	
10.1 10.2	Does the reporting entity report any amounts due from parent, subsidiaries or affiliates on Page 2 of this statement?	Yes [] No [X]0
	INVESTMENT	
11.1	Were any of the stocks, bonds, or other assets of the reporting entity loaned, placed under option agreement, or otherwise made available for	
11.2	use by another person? (Exclude securities under securities lending agreements.) If yes, give full and complete information relating thereto:	Yes [] No [X]
12. 13.	Amount of real estate and mortgages held in other invested assets in Schedule BA:\$	
14.1 14.2	Does the reporting entity have any investments in parent, subsidiaries and affiliates?	
	1 Prior Year-End	2 Current Quarter

		Prior Yea Book/Ad Carrying	justed	Boo	ent Quarter k/Adjusted rying Value
14.21	Bonds	.\$	0	\$	0
14.22	Preferred Stock	.\$	0	\$	0
14.23	Common Stock	.\$	0	\$	0
14.24	Short-Term Investments	.\$	0	\$	0
14.25	Mortgage Loans on Real Estate	.\$	0	\$	0
14.26	All Other	.\$	0	\$	0
14.27	Total Investment in Parent, Subsidiaries and Affiliates (Subtotal Lines 14.21 to 14.26)	.\$	0	\$	0
14.28	Total Investment in Parent included in Lines 14.21 to 14.26 above	.\$	0	\$	0
15.1	Has the reporting entity entered into any hedging transactions reported on Schedule DB?				No [X]
15.2	If yes, has a comprehensive description of the hedging program been made available to the domiciliary state? If no, attach a description with this statement.		Yes [] No [] N/A []
16.	For the reporting entity's security lending program, state the amount of the following as of the current statement da	te:			
	16.1 Total fair value of reinvested collateral assets reported on Schedule DL, Parts 1 and 2		\$		0
	16.2 Total book adjusted/carrying value of reinvested collateral assets reported on Schedule DL, I	Parts 1 and 2	\$		0
	16.3 Total payable for securities lending reported on the liability page.		\$		0

GENERAL INTERROGATORIES

Excluding items in Schedule E - Part 3 - Special Deposits, real estate, mortgage loans and investments held physically in the reporting entity's offices, vaults or safety deposit boxes, were all stocks, bonds and other securities, owned throughout the current year held pursuant to a custodial agreement with a qualified bank or trust company in accordance with Section 1, III - General Examination Considerations, F. 17. Outsourcing of Critical Functions, Custodial or Safekeeping Agreements of the NAIC Financial Condition Examiners Handbook? For all agreements that comply with the requirements of the NAIC Financial Condition Examiners Handbook, complete the following: Yes [X] No [] 17.1

Name of Custodian(s) Custodian Address State Street Financial Center; One Lincoln Street; Boston, MA State Street Bank and Trust Company 02111-2900

For all agreements that do not comply with the requirements of the NAIC Financial Condition Examiners Handbook, provide the name, 17.2 location and a complete explanation:

Name(s) Location(s) Complete Explanation(s)

Yes [

] No [X]

Have there been any changes, including name changes, in the custodian(s) identified in 17.1 during the current guarter? 17.3 17.4 If yes, give full information relating thereto

,			
1	2	3	4
Old Custodian	New Custodian	Date of Change	Reason

Investment management – Identify all investment advisors, investment managers, broker/dealers, including individuals that have the authority to make investment decisions on behalf of the reporting entity. For assets that are managed internally by employees of the reporting entity, note as such. ["...that have access to the investment accounts"; "...handle securities"] 17.5

1	2
Name of Firm or Individual	Affiliation
Derek S. Blunt as Senior Investment Officer	A

17.5097 For those firms/individuals listed in the table for Question 17.5, do any firms/individuals unaffiliated with the reporting entity (i.e. designated with a "U") manage more than 10% of the reporting entity's invested assets? Yes [] No [X]

17.5098 For firms/individuals unaffiliated with the reporting entity (i.e. designated with a "U") listed in the table for Question 17.5, does the total assets under management aggregate to more than 50% of the reporting entity's invested assets?..... Yes [] No [X]

17.6 For those firms or individuals listed in the table for 17.5 with an affiliation code of "A" (affiliated) or "U" (unaffiliated), provide the information for the table below.

1	2	3	4	5
				Investment
				Managemen
Central Registration				Agreement
Depository Number	Name of Firm or Individual	Legal Entity Identifier (LEI)	Registered With	(IMA) Filed
V/A	Derek S. Blunt	N/A	Not registered	NO
N/A	Derek S. Blunt	N/A		N

18.1 Have all the filing requirements of the Purposes and Procedures Manual of the NAIC Investment Analysis Office been followed? Yes [X] No [] 18.2 If no, list exceptions:

By self-designating 5GI securities, the reporting entity is certifying the following elements for each self-designated 5GI security: 19.

a. Documentation necessary to permit a full credit analysis of the security does not exist or an NAIC CRP credit rating for an FE or PL security is not available.

b. Issuer or obligor is current on all contracted interest and principal payments.

	c. The insurer has an actual expectation of ultimate payment of all contracted interest and principal.				
	Has the reporting entity self-designated 5GI securities?	Yes []	No [X]
20.	By self-designating PLGI securities, the reporting entity is certifying the following elements of each self-designated PLGI security: a. The security was purchased prior to January 1, 2018.				
	 b. The reporting entity is holding capital commensurate with the NAIC Designation reported for the security. c. The NAIC Designation was derived from the credit rating assigned by an NAIC CRP in its legal capacity as a NRSRO which is shown on a current private letter rating held by the insurer and available for examination by state insurance regulators. d. The reporting entity is not permitted to share this credit rating of the PL security with the SVO. 				
	Has the reporting entity self-designated PLGI securities?	Yes []	No [X]
21.	By assigning FE to a Schedule BA non-registered private fund, the reporting entity is certifying the following elements of each self-designated FE fund: a. The shares were purchased prior to January 1, 2019.				
	b. The reporting entity is holding capital commensurate with the NAIC Designation reported for the security.				
	c. The security had a public credit rating(s) with annual surveillance assigned by an NAIC CRP in its legal capacity as an NRSRO prior to January 1, 2019.				
	d. The fund only or predominantly holds bonds in its portfolio.				
	e. The current reported NAIC Designation was derived from the public credit rating(s) with annual surveillance assigned by an NAIC CRP in its legal capacity as an NRSRO.				
	f. The public credit rating(s) with annual surveillance assigned by an NAIC CRP has not lapsed.				
	Lies the remeting antity and and FE to Ophendule DA new residenced without funds that according with the phase exitence	V F	1	NI 7	V 1

Has the reporting entity assigned FE to Schedule BA non-registered private funds that complied with the above criteria?..... Yes [] No [X]

GENERAL INTERROGATORIES

PART 2 - HEALTH

1. Operating Percentages:

	1.1 A&H loss percent		
	1.2 A&H cost containment percent		1.4 %
	1.3 A&H expense percent excluding cost containment expenses		
2.1	Do you act as a custodian for health savings accounts?	Yes [] No [X]
2.2	If yes, please provide the amount of custodial funds held as of the reporting date		
2.3	Do you act as an administrator for health savings accounts?	Yes [] No [X]
2.4	If yes, please provide the balance of the funds administered as of the reporting date		
3.	Is the reporting entity licensed or chartered, registered, qualified, eligible or writing business in at least two states?	Yes [] No [X]
3.1	If no, does the reporting entity assume reinsurance business that covers risks residing in at least one state other than the state of domicile of the reporting entity?	Yes [] No [X]

SCHEDULE S - CEDED REINSURANCE

Showing All New Reinsurance Treaties - Current Year to Date

4	2	2	Showing All New Reinsuran	F	6	7	0	0	10
1	2	3	4	5	6	7	8	9	10 Effective
								Certified	Date of
NAIC					Type of	Type of		Reinsurer	Certified
Company	ID	Effective		Domiciliary	Reinsurance	Business		Rating	Reinsurer
Code	Number	Date	Name of Reinsurer	Jurisdiction	Ceded	Ceded	Type of Reinsurer	(1 through 6)	Rating
									••••••
									t
									l
									ſ
									l
									1
					• • • • • • • • • • • • • • • • • • • •				[
					-				1
									L
									l
									1
									ſ
									1
			h.C						
				·····	•••••				
									[
									ſ
									l
									l
									ŀ
									t
					-				[
					-				1
									l
									f
									ŀ
									t
					-				[
									[
									l
									l
									ŀ
									+
									i

SCHEDULE T - PREMIUMS AND OTHER CONSIDERATIONS

Current Year to Date - Allocated by States and Territories

Note: Account and Base in the interview (Account of a second o				1	Curre				rect Business O				
Buse Ansatz Ansatz Participant Present Description Ansatz Description Present Description P				I	2	3	4			,	8	9	10
Lister, etc. Lister, function Anoma of the provinty o					-	Ū		ů,			Ū	0	
Solar, etc. Active heading Heading Endiana Endiana Processity Processity Display Display 1 Aderag A. K. N													
Bits dt Machael Machael Machael Selfer III Program Conger Martines Dissuit Program Consul Program </th <th></th> <th></th> <th></th> <th>• ··</th> <th></th> <th></th> <th></th> <th></th> <th></th> <th></th> <th></th> <th></th> <th></th>				• ··									
Bits Aff. Dist Dist X/U Bits X/U Dist X/U Partine Constantion Partine Constantion Partine Constantion Dist X/U Constantion Dist X/U						Madiaana	Madiaaid						Denesit Ture
1 Alabera Al. Description Description <th></th> <th>States etc</th> <th></th>		States etc											
2 Akabab N	1				Fleiniunis	THE AVII		~~1	Fielillullis	COnsiderations	Fremultis		Contracts
3. Accons A/A													
4 Ararans Ararans A A A A A A A A A A A A B Construction <													
6 Colorado CO N												0	
6. Colorado OO N 0 7. Concectual CT N 0 0 8. Delacar DC N 0 0 9. Delacar DC N 0 0 10. Goorga DC N 0 0 11. Goorga HA N 0 0 13. Islan D N N 0 0 14. Illicos L N N 0 0 15. Inferina N N N 0 0 16. Inferina N N N 0 0 16. Inferina N N N 0 0 17. Maryand MD N N 0 0 18. Inferina N N N 0 0 18. Inferina N N N 0 0 18. Inferina	4.	Arkansas A	AR .									0	
7. Consistent 07 N 0	5.	California C	CA .	N								0	
B. Delayaring Controls DC N	6.	Colorado (co	N								0	
B. Delayaring Controls DC N				N								0	
9. Distrator Countes N			-										
10. Fordia FL M.												0	
11 Georgia A N N Secondary Secondary 13 Islama N N Secondary Secondary Secondary 13 Islama N N N Secondary Secondary Secondary 14 Ilinois IL N Secondary Secondary Secondary Secondary 15 Islama N N N Secondary			-									0	
12. Havaii HI N	10.	Florida F	FL .									0	
13. labr D N	11.	Georgia	GA .	N								0	
14. Incol I. N. Incol Incol <thincol< th=""> <thincol< th=""> <thincol< th=""></thincol<></thincol<></thincol<>	12.	Hawaii H	-11	N								0	
14. Incol I. N. Incol Incol <thincol< th=""> <thincol< th=""> <thincol< th=""></thincol<></thincol<></thincol<>	13.	Idaho II	D	Ν								0	
15 Incidena N												0	
16. lova A N 0 17. Kansak N 0 0 18. Kenucky KY N 0 0 19. Lotisance A 1 0 0 0 20. Marine MR N 0 0 0 21. Maryand MR N 0 0 0 22. Massachusetb MA N 0 0 0 23. Maryand MR N 0 0 0 0 24. Massachusetb MA N 0 0 0 0 25. Maryand N N 0 0 0 0 0 26. Maryand N N 0 0 0 0 0 0 0 27. Maryand N N N 0 0 0 0 0 0 0 0 0 0 0 0 0 0 0 <												0	
17. Karasa Kontaky N 0 18. Kentaky N 0 0 19. Lusiana LA N 0 0 19. Lusiana LA N 0 0 21. Mayand MD N 0 0 21. Mayand MD N 0 0 23. Messenuetts MA N 0 0 23. Messenuetts MA N 0 0 24. Messenuetts MA 0 0 0 25. Messenuetts MA 0 0 0 26. Messenuetts MA 0 0 0 27. Mothana NV N 0 0 0 28. Net/Wesho NM N 0 0 0 28. Net/Wesho NM N 0 0 0												0	
18. Kentucky KY N <th< th=""><th></th><th></th><th></th><th></th><th></th><th></th><th></th><th></th><th></th><th></th><th></th><th></th><th></th></th<>													
19. Louisania LA N mathematical mathematical <th>17.</th> <th>Kansas k</th> <th><s< th=""><th></th><th> </th><th></th><th></th><th></th><th></th><th></th><th></th><th>0</th><th></th></s<></th>	17.	Kansas k	<s< th=""><th></th><th> </th><th></th><th></th><th></th><th></th><th></th><th></th><th>0</th><th></th></s<>									0	
19. Louisania LA N Base Description Description <thdescription< th=""> <thde< th=""><th>18.</th><th>Kentucky k</th><th>۲Y</th><th>N</th><th></th><th></th><th></th><th></th><th></th><th></th><th></th><th>0</th><th></th></thde<></thdescription<>	18.	Kentucky k	۲Y	N								0	
10. Maine L 1,385,345 38,623,204 90,061,593 22. Massachuetts MA N 0 0 23. Massachuetts MA N 0 0 24. Marneyste MN N 0 0 24. Marneyste MN N 0 0 25. Massissip MS N 0 0 0 26. Massachuetts NN N 0 0 0 0 26. Marstaka NE N 0 0 0 0 28. Nethraska NE N 0 0 0 0 29. New Markozo NM N 0 0 0 0 0 0 0 0 29. New Markozo NM N 0 0 0 0 0 0 0 0 0 0 0 0		-							l				
11. Maryland MD N					1 268 345	38 823 204							
22 Massachusetts MA N													
23. Minersola MN N.		-											
24. Minresota NN N 0 0 25. Missioni MO N 0 0 26. Missioni MO N 0 0 27. Mortana NT N 0 0 0 28. Nexda NV N 0 0 0 0 28. Nexda NV N 0 0 0 0 0 29. Nexda NV N 0 0 0 0 0 30. Nev forkory N N 0 0 0 0 0 31. Nev forkola NO N 0 0 0 0 0 33. Nev forkola NO N 0 0 0 0 0 34. North Carolina C N 0 0 0 0 0 35. North Carolina SO N 0 0 0 0 0 0 0 0						·			·				·
25 Mississippi MS N		-										0	
26. Missouri MO N	24.	Minnesota N	MN .									0	
26. Missouri MO N	25.	Mississippi	MS	N								0	
27. Mortana MT N												۰. ۱	
28. Nevida NV N 0 0 0 0 30. New Hampshire NH N 0 0 0 0 0 31. New Jersey NJ N 0 0 0 0 0 0 32. New Mosico NM N 0 <td< th=""><th></th><th></th><th>-</th><th></th><th></th><th></th><th></th><th></th><th></th><th></th><th></th><th></th><th></th></td<>			-										
99. Nevada NV N Image: constraint of the second sec													
30. New Hampshire NH N N 0 0 31. New Jackson NM N N 0 0 32. New Mexico NM N N 0 0 33. New York NY N 0 0 0 33. New York NY N 0 0 0 34. North Carolina NC N 0 0 0 35. North Dakote ND N 0 0 0 36. Oregon OR N 0 0 0 0 0 37. Okkahoma OK N 0 0 0 0 0 38. Oregon OR N 0 0 0 0 0 0 41. South Carolina SC N 0 0 0 0 0 42. South Dakota SD N N 0 0 0 0 43. Ternessee TX N 0 0 0 0 44. Vermont VT N 0 0 0 0 50. Wisconsin W1 N												0	
31. New Jestey NJ N 0 32. New Keston NM N 0 0 33. New York NY N 0 33. New York NY N 0 34. Neth Carolina NC N 0 0 35. North Dakota ND N 0 0 36. Ohio OH N 0 0 37. Oktahorata OK N 0 0 0 38. Oregon OR N 0 0 0 39. Pensylvaria PA N 0 0 0 0 40. Rhode Island RI N 0 0 0 0 41. South Carolina SC N 0 0 0 0 0 42. South Dakota SD N 0 0 0 0 0 43. Tennessee TN N 0 0 0 0 0 44. Texas X N 0 0 0 0 0 0 50. Wisconsin W N 0												0	
32 New Mexico NM N 0 33 New York N 0 0 34 North Carolina NC N 0 0 35 North Dakota ND N 0 0 0 36 Origon OR N 0 0 0 37 Oklahoma OK N 0 0 0 38 Peronsylvarila PA N 0 0 0 39 Peronsylvarila PA N 0 0 0 41 South Carolina SC N 0 0 0 42 South Dakota SD N 0 0 0 43 Ternessee TN N 0 0 0 0 45 Utah Uta N 0 0 0 0 0 45 Utah UT N 0 0 0 0 0 46 Vermort VT N 0 </th <th>30.</th> <th>New Hampshire N</th> <th>NH .</th> <th>N</th> <th></th> <th></th> <th></th> <th></th> <th></th> <th></th> <th></th> <th>0</th> <th></th>	30.	New Hampshire N	NH .	N								0	
33. New York NV N 0 34. Neth Carolina NC N 0 0 35. North Dakota NO N 0 0 36. Orith Carolina NC N 0 0 37. Oklahoma OK N 0 0 0 38. Oregon OR N 0 0 0 39. Pennsylvaria PA N 0 0 0 0 41. South Carolina SC N 0 0 0 0 42. South Dakota SD N 0 0 0 43. Tennessee TN N 0 0 0 44. Texas TX N 0 0 0 0 45. Utah UT N 0 0 0 0 46. Vermont VT N 0 0 0 0 <td< th=""><th>31.</th><th>New Jersey</th><th>IJ</th><th>N</th><th></th><th></th><th></th><th></th><th></th><th></th><th></th><th>0</th><th></th></td<>	31.	New Jersey	IJ	N								0	
33. New York NV N 0 34. Neth Carolina NC N 0 0 35. North Dakota NO N 0 0 36. Orith Carolina NC N 0 0 37. Oklahoma OK N 0 0 0 38. Oregon OR N 0 0 0 39. Pennsylvaria PA N 0 0 0 0 41. South Carolina SC N 0 0 0 0 42. South Dakota SD N 0 0 0 43. Tennessee TN N 0 0 0 44. Texas TX N 0 0 0 0 45. Utah UT N 0 0 0 0 46. Vermont VT N 0 0 0 0 <td< th=""><th></th><th>-</th><th></th><th>N</th><th></th><th></th><th></th><th></th><th></th><th></th><th></th><th>0</th><th></th></td<>		-		N								0	
34. North Carolina NC N. 0 0 35. North Dakota ND N. 0 0 0 37. Oklahoma OK N. 0 0 0 37. Oklahoma OK N. 0 0 0 38. Oregon OR N. 0 0 0 39. Pennsylvania PA N. 0 0 0 41. South Carolina SC N. 0 0 0 42. South Dakota SD N. 0 0 0 43. Tennessee TN N. 0 0 0 44. Urah UT N. 0 0 0 45. Udah UT N. 0 0 0 46. Vermont VT N. 0 0 0 47. Vrigrinia VA N. 0 0 0 50. West Virginia WA N. <t< th=""><th></th><th></th><th></th><th></th><th></th><th></th><th></th><th></th><th></th><th></th><th></th><th>0</th><th></th></t<>												0	
35. North Dakota N0 N 0 0 36. Ohio OH N 0 0 0 37. Oklahoma OK N 0 0 0 38. Oregon OR N 0 0 0 0 38. Oregon OR N 0 0 0 0 0 39. Pennsylvaria PA N 0 0 0 0 0 41. South Carolina SC N 0 0 0 0 0 42. South Dakota SD N 0 0 0 0 0 43. Tennessee TN N 0 0 0 0 0 0 44. Toxas TX N 0<												0	
36. Ohio OH N			-									0	
37. Oklahoma OK N 0 0 38. Oregon OR N 0 0 39. Pennsylvania PA N 0 0 40. Rhode Island RI N 0 0 41. South Carolina SC N 0 0 42. South Dakota SD N 0 0 43. Tennessee TN N 0 0 44. Texas TX N 0 0 45. Utah UT N 0 0 46. Vermont VT N 0 0 47. Vriginia VA N 0 0 48. Washington WA N 0 0 50. Wisconsin WI N 0 0 51. Wyorinis awdy N 0 0 0 52. American Samoa AS N 0 0 53. Guam												0	
38. Oregon OR N	36.	Ohio C	CH .									0	
33. Pennsylvania PA N 0 0 40. Rhode Island RI N 0 0 41. South Carolina SC N 0 0 42. South Carolina SC N 0 0 43. Tennessee TN N 0 0 44. Texas TX N 0 0 45. Ultah UT N 0 0 46. Vermont VT N 0 0 47. Vriginia VA N 0 0 48. Washington WA N 0 0 48. Washington WA N 0 0 50. Wisconsin Wi N 0 0 0 51. Workington WA N 0 0 0 52. American Samoa A N 0 0 0 53. Guam GU N 0 0	37.	Oklahoma C	OK .	N								0	
33. Pennsylvania PA N. 0 40. Rhode Island RI N. 0 41. South Carolina SC N. 0 42. South Carolina SD N. 0 43. Tennessee TN N. 0 44. Texas TX N. 0 45. Utah UT N. 0 46. Vermont VT N. 0 47. Vriginia VA N. 0 48. Washington WA N. 0 49. West Virginia WA N. 0 50. Wisconsin Wi N. 0 51. Wyoring WY N. 0 52. American Samoa AS N. 0 0 53. Guam GU N. 0 0 54. Uying Islands, VI N. 0 0 0 55. US. Virgin Islands, VI N. 0 0 0 0 56. Northern Mariana MP N. 0 0 0 0 58. Aggregate Other Aliens X	38.	Oregon	DR .	N								0	
40. Rhode Island RI N 0 41. South Carolina SC N 0 42. South Dakota SD N 0 43. Tennessee TN N 0 44. Texas TX N 0 45. Utah UT N 0 46. Vermont VT N 0 47. Vriginia VA N 0 48. Washington WA N 0 49. West Virginia VA N 0 50. Wissonsin WI 0 0 51. Wyoning WY N 0 0 52. America Samoa AS N 0 0 54. Puerto Rico PR N 0 0 55. U.S. Virgin Islands VI N 0 0 56. Northern Mariana Islands 0 0 0 0 58. Aggregate Other		-		N								0	
41. South Carolina SC N 0 42. South Dakota SD N 0 43. Temessee TN N 0 44. Texas TX N 0 45. Utah UT N 0 46. Vermont VT N 0 47. Virginia VA N 0 48. Washington WA N 0 50. Wisconsin WI N 0 51. Wyoning WY N 0 0 52. American Samoa AS N 0 0 53. Guam GU N 0 0 0 54. Pueto Rico PR N 0 0 0 55. Aggregate Other XXX 0 0 0 0 0 56. Norther Mariana N 0 0 0 0 0 0 57. Canada CAN N<		-											
42. South Dakota SD N													
43. Tennessee TN N N 0 44. Texas TX N N 0 45. Utah UT N 0 0 46. Vermont VT N 0 0 47. Virginia VA N 0 0 48. Washington WA N 0 0 49. West Virginia WV N 0 0 50. Wisconsin WI N 0 0 51. Wyoming WY N 0 0 52. American Samoa AS N 0 0 53. Guam GU N 0 0 0 54. Puerto Rico PR N 0 0 0 55. U.S. Virgin Islands. VI N 0 0 0 0 0 56. Northern Mariana N 0 0 0 0 0 0 56. Aggregate Other XXX 0 0 0 0 0 0 0 0 57. Ganada CAN													
44. Texas TX N N 0 0 45. Utah UT N 0 0 0 46. Vermont VT N 0 0 0 47. Virginia VA N 0 0 0 48. Washington WA N 0 0 0 49. Vest Virginia VV N 0 0 0 50. Wisconsin WI N 0 0 0 51. Wyoring WY N 0 0 0 52. American Samoa AS N 0 0 0 52. Juris Islands VI N 0 0 0 0 55. U.S. Virgin Islands MP N 0 0 0 0 56. Northerm Mariana Islands MP N 0 0 0 0 0 0 57. Canada CAN N 0 0 0												0	
45. Utah UT N	43.	Tennessee T	ΓN .	N								0	
46. Vermont VT N	44.	Texas T	ГХ	N								0	
46. Vermont VT N				N								0	
47. Virginia VA N.													
48. Washington WA N													
49. West Virginia WV N.													
50. Wisconsin WI N													
51. Wyoming WY N		-											
52. American Samoa AS N	50.	Wisconsin V	NI	N								0	
52. American Samoa AS N	51.	Wyoming V	NY	N								0	
53. Guam GU N												0	
54. Puerto Rico PR N													
55. U.S. Virgin Islands VI N													
56. Northern Mariana Islands MP N													
Islands MP N <th></th> <th>-</th> <th>VI .</th> <th>N</th> <th></th> <th></th> <th></th> <th></th> <th></th> <th></th> <th></th> <th>0</th> <th></th>		-	VI .	N								0	
57. Canada CAN <t< th=""><th>56.</th><th></th><th></th><th></th><th></th><th></th><th></th><th></th><th></th><th></th><th></th><th>-</th><th></th></t<>	56.											-	
58. Aggregate Other Aliens OT XXX 0 <t< th=""><th></th><th></th><th></th><th></th><th></th><th></th><th></th><th></th><th></th><th></th><th></th><th></th><th></th></t<>													
Aliens OT XXX 0			CAN .	N								0	
59. Subtotal XXX 1,268,345 38,823,204 0 0 0 0 0 40,091,549 60. Reporting Entity Contributions for Employee Benefit Plans XXX .	58.												
60.Reporting Entity Contributions for Employee Benefit PlansXXXImage: contribution of the second s		Aliens C	JT .	XXX	0	0	0	0	0	0	0		0
60.Reporting Entity Contributions for Employee Benefit PlansXXXImage: contribution of the second s	59.	Subtotal		XXX	1,268,345	38,823,204	0	0	0	0	0	40,091,549	0
Contributions for Employee Benefit Plans XXX]			. , .							
Benefit Plans XXX	50.		olovee										
61. Totals (Direct Business) XXX 1,268,345 38,823,204 0 0 0 0 40,091,549 DETAILS OF WRITE-INS				XXX								0	
DETAILS OF WRITE-INS XXX 58001. XXX 58002. XXX 58003. XXX 58098. Summary of remaining write-ins for Line 58 from overflow page XXX 58999. Totals (Lines 58001 through 58093 plus 58998)(Line 58 above) XXX 0 <th>61</th> <th></th> <th></th> <th></th> <th></th> <th></th> <th>n</th> <th>n</th> <th>0</th> <th></th> <th>n</th> <th></th> <th>0</th>	61						n	n	0		n		0
58001. XXX XXX 58002. XXX 58003. XXX 58098. Summary of remaining write-ins for Line 58 from overflow page. XXX 58999. Totals (Lines 58001 through 58098)(Line 58 sabove) XXX 0					.,200,040	00,010,204	<u> </u>	5	<u> </u>	<u>_</u>	<u> </u>		0
58002. XXX XXX 58003. XXX 58998. Summary of remaining write-ins for Line 58 from overflow page XXX 58999. Totals (Lines 58001 through 58003 plus 58998)(Line 58 above) XXX 0 0 0 0 0 0 0 0 0 0 0 0				~~~									
58003. XXX XXX 58998. Summary of remaining write-ins for Line 58 from overflow page XXX 0					f		l	†	t	+		t	
58998. Summary of remaining write-ins for Line 58 from overflow page XXX 0			······						t				
write-ins for Line 58 from overflow page XXX 0 <th></th> <th>0</th> <th></th> <th>XXX</th> <th></th> <th></th> <th></th> <th></th> <th></th> <th></th> <th></th> <th></th> <th></th>		0		XXX									
overflow page XXX 0													
58999. Totals (Lines 58001 through 58003 plus 58998)(Line 58 above) XXX 0 <t< th=""><th></th><th></th><th>m</th><th>~~~</th><th></th><th>^</th><th>_</th><th>_</th><th>_</th><th>~</th><th>^</th><th>_</th><th>0</th></t<>			m	~~~		^	_	_	_	~	^	_	0
58003 plus 58998)(Line 58 above) XXX 0 0 0 0 0 0 0 0			rough		U	U		0		U	0	······0	0
above) XXX 0 0 0 0 0 0 0 0 0													
			e 30	~~~	_	^	^	^	•	^	^	_	0
a) Active Status Counts:				~~~	U	U	U	0	U	U	Ű	0	0

 above)
 XXX
 0
 0

 (a) Active Status Counts:
 L - Licensed or Chartered - Licensed Insurance carrier or domiciled RRG.....
 E - Eligible - Reporting entities eligible or approved to write surplus lines in the state.....

 N - None of the above - Not allowed to write business in the state.....

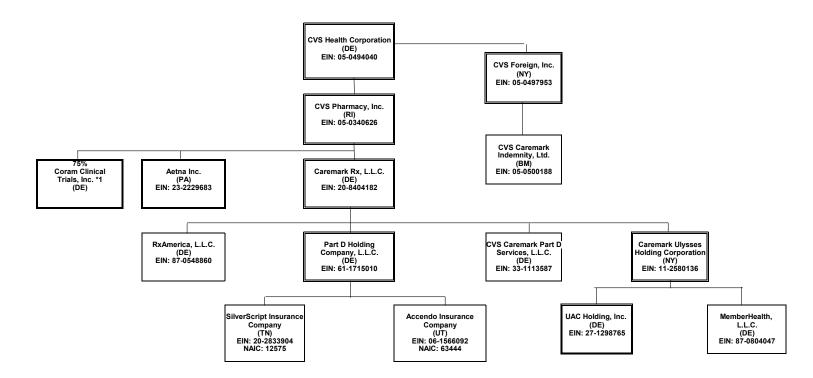
R - Registered - Non-domiciled RRGs.. .0

Q - Qualified - Qualified or accredited reinsurer.0

.1 .0

56

SCHEDULE Y - INFORMATION CONCERNING ACTIVITIES OF INSURANCE MEMBERS OF A HOLDING COMPANY GROUP PART 1 - ORGANIZATIONAL CHART



This organizational chart reflects the insurance entity reporting system and identifies the relationship between the ultimate parent and all member insurers. The ultimate controlling company is a Fortune 7 company with numerous subsidiaries, the majority of which do not interact with the insurance entities. (1) Insurers/HMO's

Percentages are rounded to the nearest whole percent and based on ownership of voting rights.

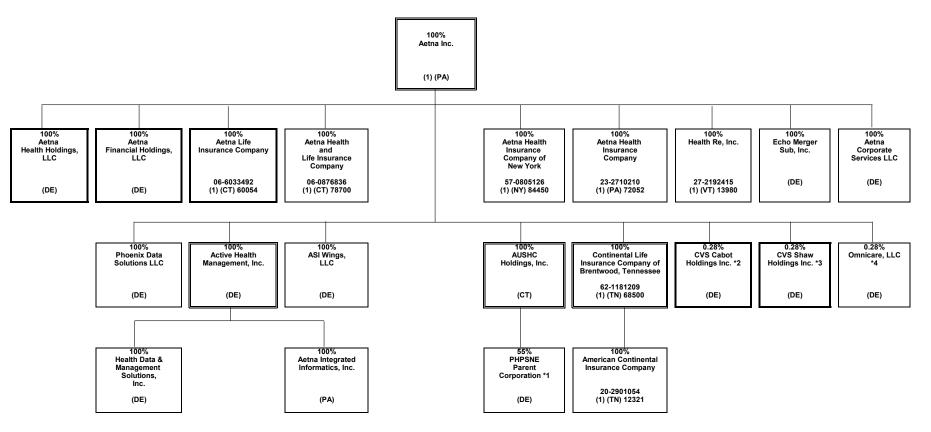
Double borders indicate entity has subsidiaries shown on the same page.

Bold borders indicate entity has subsidiaries shown on a separate page.

*1 Coram Clinical Trials, Inc. is also 25% owned by Aetna Life Insurance Company

SCHEDULE Y - INFORMATION CONCERNING ACTIVITIES OF INSURANCE MEMBERS OF A HOLDING COMPANY GROUP

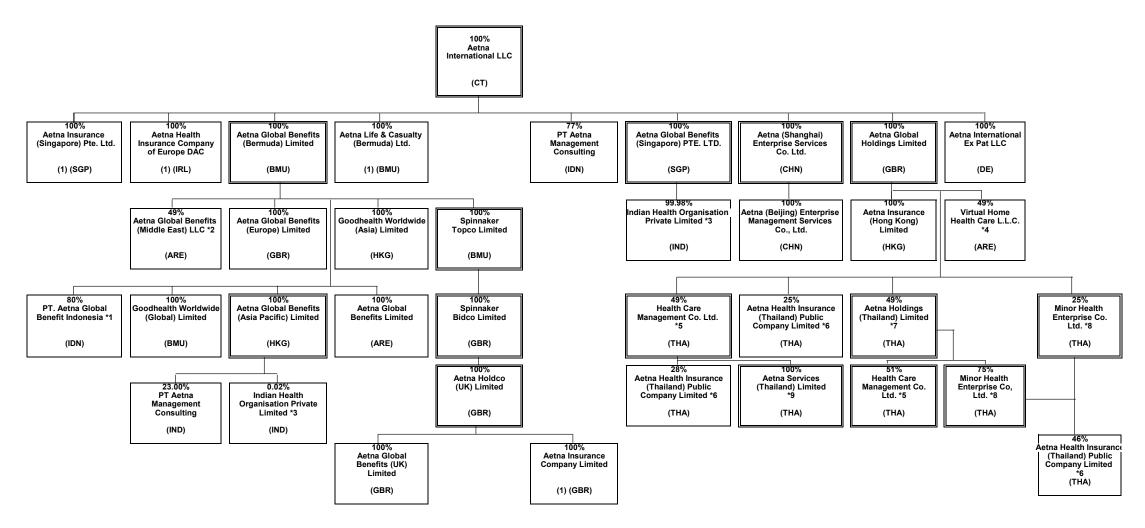
PART 1 - ORGANIZATIONAL CHART



*1 PHPSNE Parent Corporation is also 45% owned by third parties.
*2 CVS Cabot Holdngs Inc. is also 99.72% owned by Coram Clinical Trials, Inc.
*3 CVS Shaw Holdngs Inc. is also 99.72% owned by Coram Clinical Trials, Inc.
*4 Omnicare, LLC is also owned by CVS Cabot Holdings Inc and CVS Shaw Holdngs Inc., each with 49.86% ownership.

SCHEDULE Y - INFORMATION CONCERNING ACTIVITIES OF INSURANCE MEMBERS OF A HOLDING COMPANY GROUP

PART 1 - ORGANIZATIONAL CHART



*1 PT. Aetna Global Benefits Indonesia is also 20% owned by Suhatsyah Rivai, Aetna's Nominee.

- *2 Aetna Global Benefits (Middle East) LLC is also 51% is owned by Euro Gulf LLC, Aetna's Nominee. *3 Indian Health Organisation Private Limited is 0.019857% owned by Aetna Global Benefits (Asia Pacific) and 99.980143% owned by Aetna Global Benefits (Singapore) PTE. LTD.
- *4 Virtual Home Health Care L.L.C. is also 51% owned by CBD Commercial Brokers LLC, Aetna's Nominee

*5 Health Care Management Co. Ltd. Is also 37/8 owned by Actna Global Benefits (Bermuda) Limited (1 share).
 *6 Actna Health Insurance (Thailand) Public Company Limited is also owned by Actna Global Benefits (Bermuda) Limited (1 share), Actna Health Holdings (Thailand) Limited (1 share), Actna Services (Thailand) Limited (1 share), Ms. Saifon Khongjitngam (1 share), and Mr. Buncha Tanphragorn (1 share)

*7 Aetna Holdings (Thailand) Limited is also 51% owned by Mr. Palboon Sutantivorakoon plus Aetna Benefits (Bermuda) Limited owns 1 share.

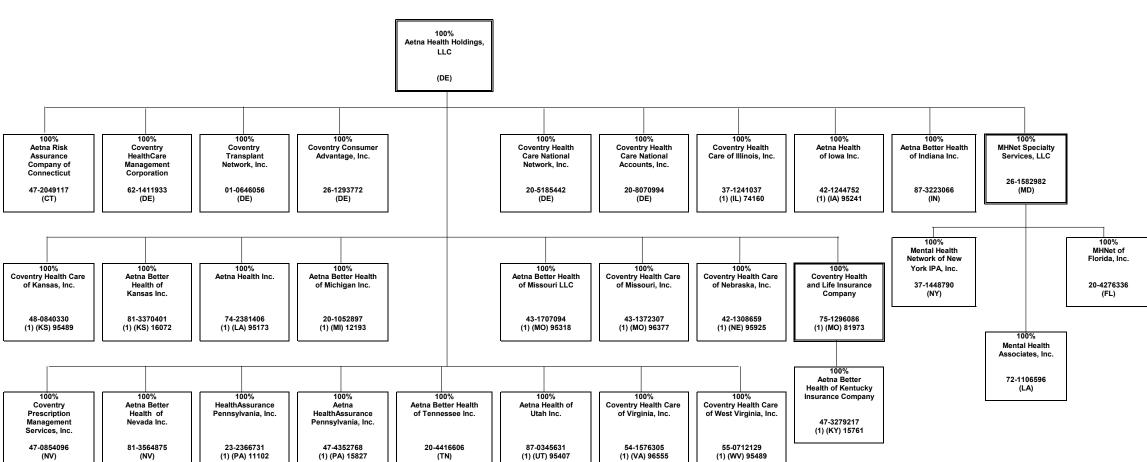
*8 Minor Health Enterprise Co, Ltd is is also (1 share) owned by Aetna Global Benefits (Bermuda) Limited

*9 Aetna Services (Thailand) Limited is also (1 share) owned by Aetna Global Benefits (Bernuda) Limited and (1 share) owned by Aetna Global Holdings Limited

SCHEDULE Y - INFORMATION CONCERNING ACTIVITIES OF INSURANCE MEMBERS OF A HOLDING COMPANY GROUP

PART 1 - ORGANIZATIONAL CHART 100% Aetna Health Holdings, LLC (DE) 100% 100% 100% 100% 100% 100% 100% 100% Aetna Health Aetna Health Aetna Health Aetna Health Aetna Health Aetna Health of Aetna Health Aetna Network of California Michigan Inc. Services LLC Inc Inc Inc Inc Inc Inc. 81-4345344 95-3402799 23-2442048 59-2411584 58-1649568 01-0504252 23-2861565 52-1270921 (CT) (1) CA (1) (CT) 95935 (1) (FL) 95088 (1) (GA) 95094 (1) (ME) 95517 (1) (MI) 95756 (1) (NJ) 95287 100% Aetna Better 100% 100% 100% 100% 00% 100° 100% 100% Aetna Health Aetna Health Aetna Dental Aetna Dental Aetna Dental Aetna Better Aetna Florida Aetna Better Health Inc. Inc. Inc. of California Inc. Inc. Health Inc. Inc. Health of California Inc. Inc. 06-1160812 45-2634734 22-2663623 76-0189680 22-2990909 06-1177531 26-2867560 80-0671703 47-5178095 (1) (TX) 95910 (1) (CT) 13174 (1) (NY) 14408 (1) (NY) 95234 (1) (TX) 95490 (1) (CA) (1) (NJ) 11183 (FL) (1) (CA) 100% 100% 100% 100% 100% 100% 100% 100% 100% 100% 100% Aetna Better Aetna Better Aetna Health Aetna Better Health Inc. Health Premier of Ohio Inc. Health, Inc. Health Inc. Health Inc. Health of Texas Health of Health of Health of Health Inc. Plan MMAI Inc. Inc. Oklahoma Inc. Washington, Inc. North Carolina Inc. 20-2207534 27-2512072 47-3850677 80-0629718 46-3203088 45-2764938 27-0563973 74-1844335 81-1143850 81-5030233 82-3333789 (1) (GA) 12328 (1) (IL) 14043 (1) (OH) 15805 (1) (LA) 15616 (1) (NJ) 15611 (1) (OH) 14229 (1) (PA) 13735 (1) (TX) 95040 (1) (OK) 15919 (1) (WA) 16242 (1) (NC) 100% 100% 100% 100% 100% 100% 100% 100% 100% 100% 100 Schaller Anderso Cofinity, Inc. Aetna Specialty Aetna Health Aetna RX Aetna Ireland Inc. @ Credentials Inc. iTriage, LLC Delaware Aetna Aetna Student Medical Pharmacy, Management, LLC Home Delivery, LLC Physicians Medicaid Health Agency Administrators LLC Care, Administrators Inc. LLC Incorporated Incorporated 73-1702453 (DE) (DE) (DE) (DE) (DE) (DE) (DE) (DE) (AZ) (MA) (1) (DE)

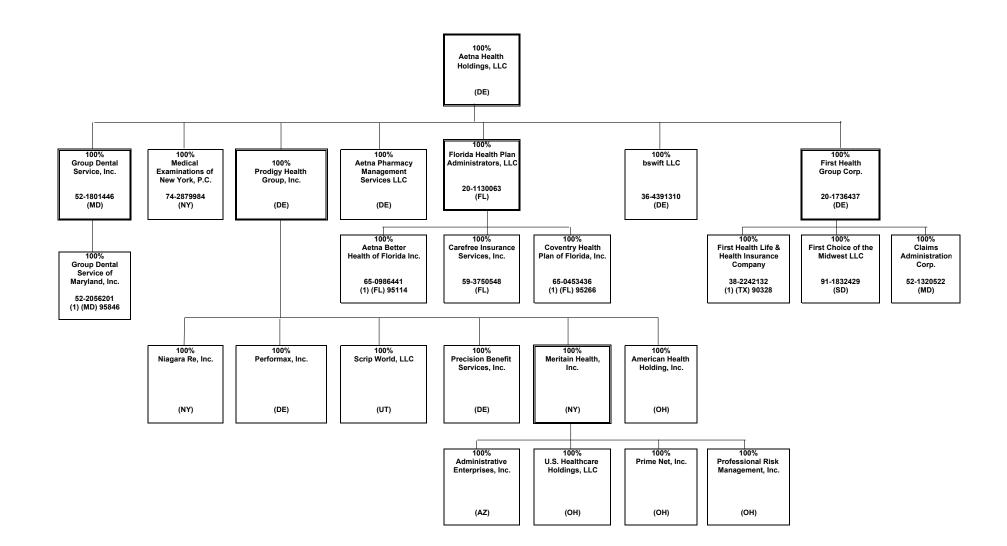
SCHEDULE Y - INFORMATION CONCERNING ACTIVITIES OF INSURANCE MEMBERS OF A HOLDING COMPANY GROUP



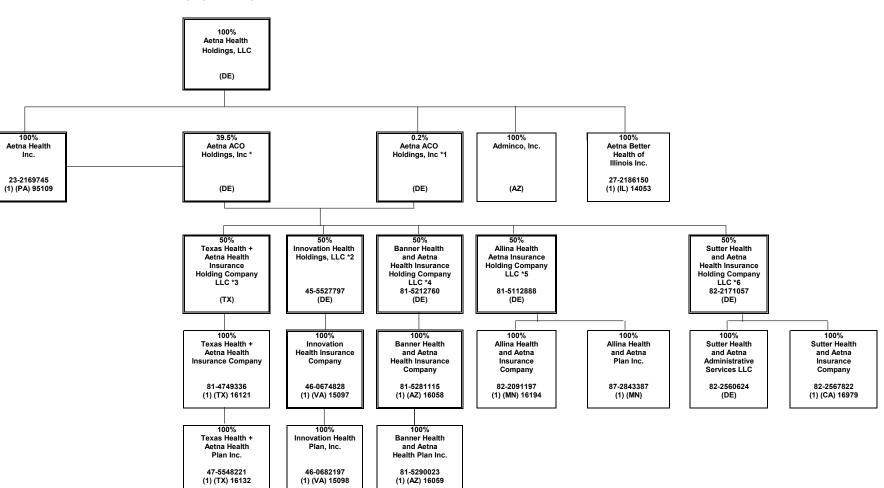
PART 1 - ORGANIZATIONAL CHART

SCHEDULE Y - INFORMATION CONCERNING ACTIVITIES OF INSURANCE MEMBERS OF A HOLDING COMPANY GROUP

PART 1 - ORGANIZATIONAL CHART



SCHEDULE Y - INFORMATION CONCERNING ACTIVITIES OF INSURANCE MEMBERS OF A HOLDING COMPANY GROUP



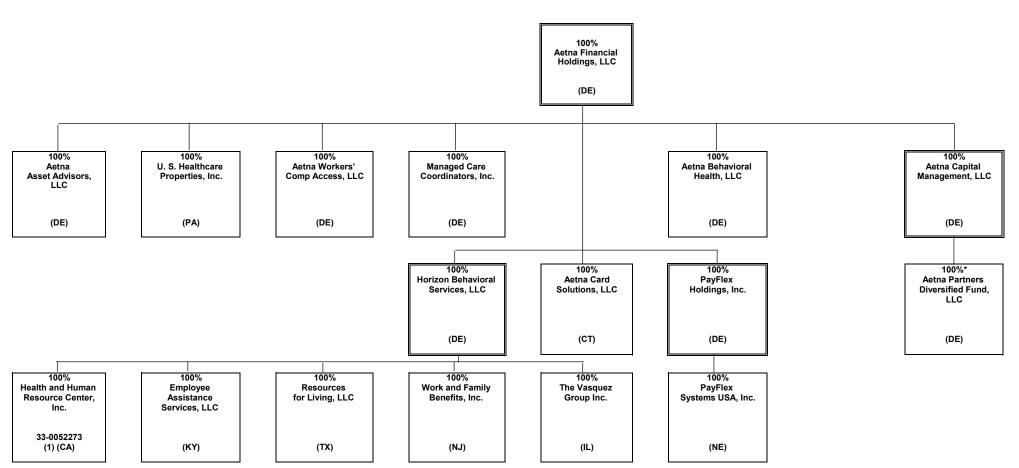
PART 1 - ORGANIZATIONAL CHART

*1 Aetna ACO Holdings Inc. is owned by Aetna Life Insurance Company (302 shares); Aetna Health Inc. (PA) (198 shares); and Aetna Health Holdings, LLC (1 share).

*2 Innovation Health Holdings, LLC is also 50% owned by Inova Health System Foundation.

*3 Texas Health + Aetna Health Insurance Holding Company LLC is also 50% owned by Texas Health Resources.
*4 Banner Health and Aetna Health Insurance Holding Company LLC is also 50% owned by Banner Health.

*5 Allina Health and Aetna Insurance Holding Company LLC is also 50% owned by Allina Health. *6 Sutter Health and Aetna Insurance Holding Company LLC is also 50% owned by Sutter Health Plan Products Organization, LLC.



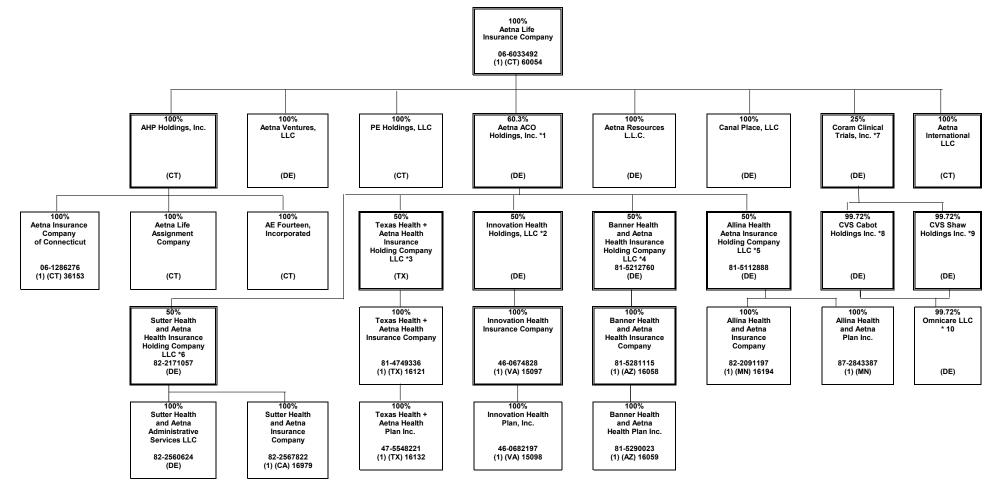
SCHEDULE Y - INFORMATION CONCERNING ACTIVITIES OF INSURANCE MEMBERS OF A HOLDING COMPANY GROUP

PART 1 - ORGANIZATIONAL CHART

* Aetna Capital Management, LLC owns 100% of the voting rights of Aetna Partners Diversified Fund, LLC ("APDF"). APDF is a fund of hedge funds and certain subsidiaries of CVS Health Group invest in this fund, which does not confer any managing or controlling ownership interests in APDF.

SCHEDULE Y - INFORMATION CONCERNING ACTIVITIES OF INSURANCE MEMBERS OF A HOLDING COMPANY GROUP

PART 1 - ORGANIZATIONAL CHART



*1 Aetna ACO Holdings Inc. is owned by Aetna Life Insurance Company (302 shares); Aetna Health Inc. (PA) (198 shares); and Aetna Health Holdings, LLC (1 share).

*2 Innovation Health Holdings, LLC is also 50% owned by Inova Health System Foundation.

*3 Texas Health + Aetna Health Insurance Holding Company LLC is also 50% owned by Texas Health Resources.

*4 Banner Health and Aetna Health Insurance Holding Company LLC is also 50% owned by Banner Health.

*5 Allina Health and Aetna Insurance Holding Company LLC is also 50% owned by Allina Health System.

*6 Sutter Health and Aetna Insurance Holding Company LLC is also 50% owned by Sutter Health Plan Products Organization, LLC. *7 Coram Clinical Trials, Inc. is also 75% owned by CVS Pharmacy, Inc.

*8 CVS Cabot Holdings Inc. is also .28% owned by Aetna Inc.

*9 CVS Shaw Holdings Inc. is also .28% owned by Aetna Inc.

*10 Remaining .28% owned by Aetna Inc. CVS Cabot Holdings Inc. and CVS Shaw Holdings Inc. each owning 49.86%.

SCHEDULE Y PART 1A - DETAIL OF INSURANCE HOLDING COMPANY SYSTEM

1	2	3	1	5	6	7	8	Q	10	11	12	13	14	15	16
'	2	5	4	5	0	'	0	9	10	11	Type	lf	14	15	10
											of Control	Control			
											(Ownership,	is		ls an	
						Name of Securities			Relation-		Board,	Owner-		SCA	
						Exchange		Domi-	ship		Management,	ship		Filing	
		NAIC				if Publicly Traded	Names of	ciliary	to		Attorney-in-Fact,	Provide		Re-	
Group		Company	ID	Federal		(U.S. or	Parent, Subsidiaries	Loca-	Reporting	Directly Controlled by	Influence.	Percen-	Ultimate Controlling	auired?	,
Code	Group Name	Code	Number	RSSD	CIK	International)	Or Affiliates	tion	Entity	(Name of Entity/Person)	Other)	tage	Entity(ies)/Person(s)	(Yes/No)	
		Code		ROOD							•			1 /)
	CVS HEALTH GROUP		. 05-0494040		0000064803	NYSE	CVS Health Corporation	DE	UIP	Board of Directors	Board of Directors		CVS Health Corporation	N0	0
	CVS HEALTH GROUP	63444					Accendo Insurance Company	UT		Part D Holding Company, L.L.C	Ownership		CVS Health Corporation	NO	0
	CVS HEALTH GROUP	12575					SilverScript Insurance Company	TN		Part D Holding Company, L.L.C	Ownership		CVS Health Corporation	NO	0
	CVS HEALTH GROUP	00000	05-0340626				CVS Pharmacy, Inc.	RI		CVS Health Corporation	Ownership		CVS Health Corporation	NO	0
	CVS HEALTH GROUP		20-8404182				Caremark Rx, L.L.C	DE		CVS Pharmacy, Inc	Ownership		CVS Health Corporation	N0	0
	CVS HEALTH GROUP	00000	61–1715010				Part D Holding Company, L.L.C	DE		Caremark, Rx., L.L.C	Ownership		CVS Health Corporation	NO	0
	CVS HEALTH GROUP	00000	. 33-1113587				CVS Caremark Part D Services, L.L.C	DE		Caremark, Rx., L.L.C.	Ownership		CVS Health Corporation	N0	0
	CVS HEALTH GROUP	00000	87-0548860				RxAmerica, L.L.C.	DE		Caremark, Rx., L.L.C	Ownership		CVS Health Corporation	N0	0
	CVS HEALTH GROUP	00000	. 11-2580136				Caremark Ulysses Holding Corporation	NY		Caremark, Rx., L.L.C.	Ownership		CVS Health Corporation	N0	0
	CVS HEALTH GROUP	00000	87-0804047				MemberHealth, L.L.C	DE		Caremark Ulysses Holding Corporation	Ownership		CVS Health Corporation	N0	0
	CVS HEALTH GROUP		05-0500188				CVS Caremark Indemnity, Ltd.	BMU	IA	CVS Foreign, Inc.	Ownership		CVS Health Corporation	NO	0
0001 (CVS HEALTH GROUP						UAC Holding, Inc.	DE	NIA	Caremark Ulysses Holding Corporation	Ownership		CVS Health Corporation	NO	0
0001 (CVS HEALTH GROUP		05-0497953				CVS Foreign, Inc	NY	NIA	CVS Health Corporation	Ownership		CVS Health Corporation	NO	0
	CVS HEALTH GROUP		58-2160656				Coram Clinical Trials, Inc.	DE		CVS Pharmacy, Inc	Ownership		CVS Health Corporation	NO	
	CVS HEALTH GROUP		23-2229683	3060706	0001122304		Aetna Inc.	PA		CVS Pharmacy. Inc	Ownership		CVS Health Corporation	NO	
	CVS HEALTH GROUP		30-0123754				Aetna Health Holdings, LLC	DE	UDP	Aetna Inc.	Ownership		CVS Health Corporation	NO.	0
	CVS HEALTH GROUP		95-3402799				Aetna Health of California Inc.	CA	IA	Aetna Health Holdings. LLC	Ownership		CVS Health Corporation	NO	0
	CVS HEALTH GROUP		23-2442048				Aetna Health Inc.	CT	IA	Aetna Health Holdings, LLC	Ownership		CVS Health Corporation	NO	0
	CVS HEALTH GROUP		59-2411584				Aetna Health Inc.	FL	ΙΑ	Aetna Health Holdings, LLC	Ownership		CVS Health Corporation	NO	0
	CVS HEALTH GROUP	95094	58-1649568				Aetha Health Inc.	GA		Aetna Health Holdings, LLC	Ownership.		CVS Health Corporation	NO	0
	CVS HEALTH GROUP	95517	01-0504252				Aetna Health Inc.	ME		Aetna Health Holdings, LLC	Ownership		CVS Health Corporation	NO	0
	CVS HEALTH GROUP	95756	23-2861565				Aetna Health of Michigan Inc.	ML	n⊑ IA	Aetna Health Holdings, LLC	Ownership		CVS Health Corporation	NO	0
	CVS HEALTH GROUP		52-1270921				Aetha Health Inc.	NJ		Aetna Health Holdings, LLC	Ownership		CVS Health Corporation	NO	
	CVS HEALTH GROUP		22-2663623				Aetha Health Inc.	NJ	IA	Aetna Health Holdings, LLC	Ownership		CVS Health Corporation	NO	0 0
	CVS HEALTH GROUP	14408	45-2634734					NT NY	IA IA	Aetna Health Inc. (NY)	Ownership			NO	
							Aetna Better Health Inc	NY TX					CVS Health Corporation	NO NO	0
	CVS HEALTH GROUP						Aetna Health Inc.		IA	Aetna Health Holdings, LLC	Ownership		CVS Health Corporation		0
	CVS HEALTH GROUP	95040					Aetna Better Health of Texas Inc.	TX	IA	Aetna Health Holdings, LLC	Ownership		CVS Health Corporation	NO	0
	CVS HEALTH GROUP						Aetna Better Health Inc.	GA		Aetna Health Holdings, LLC	Ownership		CVS Health Corporation	NO	0
	CVS HEALTH GROUP	00000					Aetna Dental of California Inc	CA	IA	Aetna Health Holdings, LLC	Ownership		CVS Health Corporation	NO	0
	CVS HEALTH GROUP	11183	. 22-2990909				Aetna Dental Inc	NJ		Aetna Health Holdings, LLC	Ownership		CVS Health Corporation	N0	0
	CVS HEALTH GROUP	95910	06-1177531				Aetna Dental Inc	TX		Aetna Health Holdings, LLC	Ownership		CVS Health Corporation	NO	0
	CVS HEALTH GROUP	00000					Aetna Rx Home Delivery, LLC	DE	NIA	Aetna Health Holdings, LLC	Ownership		CVS Health Corporation	N0	0
	CVS HEALTH GROUP	00000	. 13-3670795				Aetna Health Management, LLC	DE	NIA	Aetna Health Holdings, LLC	Ownership		CVS Health Corporation	N0	0
	CVS HEALTH GROUP	00000	. 22-3187443				Aetna Ireland Inc	DE		Aetna Health Holdings, LLC	Ownership		CVS Health Corporation	N0	0
	CVS HEALTH GROUP		57-1209768				Aetna Specialty Pharmacy, LLC	DE		Aetna Health Holdings, LLC	Ownership		CVS Health Corporation	NO	0
	CVS HEALTH GROUP	00000	. 20-1274723				Cofinity, Inc.	DE	NIA	Aetna Health Holdings, LLC	Ownership		CVS Health Corporation	NO	0
	CVS HEALTH GROUP		23-2671370				@Credentials Inc.	DE	NIA	Aetna Health Holdings, LLC	Ownership		CVS Health Corporation	NO	0
	CVS HEALTH GROUP	00000					Aetna Services (Thailand) Limited	THA	NIA	Health Care Management Co. Ltd	Ownership		CVS Health Corporation	NO	
0001 (CVS HEALTH GROUP		. 27-0563973				Aetna Better Health Inc.	PA	IA	Aetna Health Holdings, LLC	Ownership		CVS Health Corporation	NO	0
	CVS HEALTH GROUP	13174	26-2867560				Aetna Better Health Inc.	CT	IA	Aetna Health Holdings, LLC	Ownership		CVS Health Corporation	NO	0
	CVS HEALTH GROUP		47-5178095				Aetna Better Health of California Inc.	CA	IA	Aetna Health Holdings, LLC	Ownership		CVS Health Corporation	NO	0
	CVS HEALTH GROUP		27-2512072				Aetna Better Health Premier Plan MMAI Inc	IL	ΙΑ	Aetna Health Holdings, LLC	Ownership		CVS Health Corporation	NO	0
	CVS HEALTH GROUP	15805	47-3850677				Aetna Health of Ohio Inc.	OH	IA	Aetna Health Holdings, LLC	Ownership		CVS Health Corporation	NO.	Ő
	CVS HEALTH GROUP		80-0629718				Aetna Better Health. Inc.	LA		Aetna Health Holdings, LLC	Ownership.		CVS Health Corporation	NO	
	CVS HEALTH GROUP		80-0671703				Aetna Florida Inc.	FL		Aetna Health Holdings, LLC	Ownership		CVS Health Corporation	NO	0
	CVS HEALTH GROUP		45-2764938				Aetna Better Health Inc.	0H	IA	Aetna Health Holdings, LLC	Ownership		CVS Health Corporation	NO	0
	CVS HEALTH GROUP	15611	46-3203088				Aetna Better Health Inc.	NJ	IA	Aetna Health Holdings, LLC	Ownership		CVS Health Corporation	NO	0
	CVS HEALTH GROUP						Aetna Better Health of Oklahoma Inc.	0K	IA	Aetna Health Holdings, LLC	Ownership		CVS Health Corporation	NO	0
	CVS HEALTH GROUP		04-2708160				Aetha Student Health Agency Inc.	UK		Aetna Health Holdings, LLC	Ownership	100.000	CVS Health Corporation	NO	0
	CVS HEALTH GROUP		73-1702453							Aetna Health Holdings, LLC	Ownership		CVS Health Corporation	NO	0
	JVO REALIRI UKUUP						Delaware Physicians Care, Incorporated Schaller Anderson Medical Administrators.	UE	NIA	Aetha meaith Moldings, LLC	owner snip	100.000	UVO mealin Corporation	NU	v
0001		00000	01 0000700						ALL A	Astes Usedate Usedations 11.0	0	100,000	OVO the lab Ore cost		_
	CVS HEALTH GROUP	00000	. 01-0826783				Incorporated	DE AZ	NIA	Aetna Health Holdings, LLC	Ownership		CVS Health Corporation	NO	0
	CVS HEALTH GROUP	00000	. 86-0842559				Aetna Medicaid Adminstrators LLC		NIA	Aetna Health Holdings, LLC	Ownership		CVS Health Corporation	N0	0
0001	CVS HEALTH GROUP	00000	45-2944270	1		I	iTriage. LLC	DE	NIA	Aetna Health Holdings, LLC	Ownership.	100.000	CVS Health Corporation	NO	0

SCHEDULE Y PART 1A - DETAIL OF INSURANCE HOLDING COMPANY SYSTEM

Code Structure RSD Citk International) Or Atfiliates Unit City (Name of Entry)*errariu (Dot Code Structure (Dot Code Structure (Dot Code (14	15 1	16
Bits Frederal Name of Sconting Exchange (P-Duble) Traded (U.S. or 1000 Directly Controlled by U.S. or 1000 Directly Controlled by 1000 Directly Controlled by 1000 Control (O-Duble) (D-Duble) Control (D-Duble) Control (D-Duble) <td></td> <td></td> <td></td>			
Name of Socurities Name of Socurities Name of Socurities Name of Socurities Relation- bits Relation- bits Code Registration Ownership Boards Boards </td <td></td> <td></td> <td></td>			
Corp Nume of Securities (Code Nume of Securities (Policy Transmission)			
Corp Nume of Securities (Code Nume of Securities (Policy Transmission)	1	ls an	
Process Process <t< td=""><td></td><td></td><td></td></t<>			
Crocp Corport Corport Fear of the Marce of Parent, Subsidiaries Corport Directly Controlled by Influence, Provide Utiliaries, Corporting Utiliaries Fear of the Marce of Parent, Subsidiaries Utiliaries, Team of the Marce of Team of Team of the Marce of Team of the Marce of Team		SCA	
Group Code Code Code Code Partial U.S. or thermational Partial Subsidiaries to not prody with for subsidiaries to not prody with for subsidiaries to not prody with for subsidiaries to not produce the subsidiaries to not pro	F	Filing	
Group Coope Coope Coope Coope Partner Statistication Directly Controlled by Unitaria Partner Unitaria Directly Controlled by Unitaria Partner Unitaria Directly Controlled by Unitaria Directly Controlled by Directly Controled by Directly Controlled by		Re-	
Code Coup Name Code Number RSSD CIK International) Or Atfiliates tion Entity (Name of Entity/Person) CDter) tage E 001 05 Hell, Bropp 0000 6-40154 Atta 20 Hell, Bropp 0000 6-50154 Atta 20 Hell, Bropp 0000 6-50154 00000 6-50154 0000 <			
D001 C004 HU, PROP D000 64-471% Profig Feath Team D0 D01 Area Profig Feath Team D01 Area		quired?	
000 000 64-40151 44-47 Attain Prove 000 65-40151 000 05-80,017,8002 0000 45-40773 Hondings, Lic. Description, 100,000 OS Selit, 11,8002 Description, 11,8002	es)/Person(s) (Ye	Yes/No)	*
000 008 EATH 9002 0000 64-401511 Math and Parling Inc. E.E. NAL Arth weith Pickings. Itc. Description 0.000 OS Hall In 6002 OS Hall In 6	ration	NO	0
0.001 COS HEALTH GOLP 0.000 74-207984 Weight Light Status And Mark Status And Mark Status And Mark Status Description 0.000 COS Healt The Status Description Description <thdescription< th=""> Des</thdescription<>			3
LOD OS FELTR 902P ODOD 65-52777 Involution Isalth Holding, LUC Z.E M.K. Alter 800 holding, Inc. Omeratip. 5000 OS Felt In 0.00 OS FELTR 902P .5008 -54-67428 .000 OS Felt In Oneratip. Oneratip. Oneratip. Oneratip. Oneratip. Oneratip. Oneratip. ON OS Felt In Oneratip. Oneratip. ON OS Felt In ON OS Felt In ON OS Felt In Oneratip. ON OS Felt In OS Felt In ON OS Felt In ON OS Felt In OS Felt In </td <td></td> <td></td> <td>0</td>			0
1001 005 #Lift 000 45.072 (A = 0.028 Hz) 45.072 (A = 0.028 Hz) 000 (C = 0.05 Hz) 00			
001 0% F421H 602P 3508 46-062197 Dot 0000 Bit 14 Bit 11 Plan. Inc. VL La Incomain Neal IP Plan. Inc. Dot 0000 Bit 14 Bit 11 Plan. Inc. Dot 0000 Dot 8421H 602P Dot 0000 Bit 14 Bit 11 Plan. Inc. Dot 0000 Dot 8421H 602P Dot 0000 Bit 14 Bit 11 Plan. Inc. Dot 0000 Dot 8421H 602P Dot 00000 Dot 8421H 602P Dot 0000 Dot 8421H 602P Dot 00000 Dot 8421H 602P			6
Opt CS F4L1H 6R0P 0000 61-278557 Comparing Compa			0
Oct OS F4LTH GRUP 0000 61-378957 Team Number of the Actine Neutrine Company ID Actine Neutrine Company ID Actine Neutrine Company ID One rating OD OC Hailt No 0001 055 F4LTH GRUP 1552 51-576925 Team Number of the Actine Neutrine Company ID One rating One rating 0000 OC Neutrine Company ID One rating 00000 OC Neutrine Company ID One rating 00000 OC Neutrine Company ID 000000 OC Neutrine Company ID 0000000 OC Neutrine Company ID 0000000 OC Neutrine Company ID 0000000 OC Neutrine Company ID 000000000000000000000000000000000000	ration	NO	0
001 0% F4L1H 470/P .0000 B1-978527			
Dot OS H<H (ROLP Joint Not All Head	ration	NO	8
001 OS #GL III 690P 1512 B+-749388 Description Description <thdescription< th=""> <thdescription< th=""> Descript</thdescription<></thdescription<>			9
Opt CS FEALTH GRUP 5612 47-554221 Texas Heal th + Aetma Heal th Plan Inc. Texas Heal th - Aetma Heal th Plan Inc. Duerratin 00000 CV Heal Tu Grup 0001 CS FEALTH GRUP 5050 22-2497345 Aetma Heal th Plan Inc. PA IA Aetma Heal th Plan Inc. Outeratin 0000 CV Heal Tu Grup 0001 CS FEALTH GRUP 0000 24-648375 Nillingar Re, Inc. RL NA Aetma Heal th Plan Inc. PA Aetma Heal th Plan Inc. <td< td=""><td></td><td></td><td></td></td<>			
001 OSH #24, In GRUP 9132 47-558221 Trans Heal In Patin Inc. IX IA. Company Ownership 100.000 OSH #211 for Healt No. 001 OSH #24.In GRUP 00000 42-568276 International No. International No. International No. Ownership 100.000 OSH #211 for Healt No. Ownership	ration	NO	0
L001 CIS FEALTH 90UP S5109 22-269745 Acta Health Inc. PA I.A. Acta Health Biolog Done chip. 100.000 CIS FEALTH 90UP Done chip. 100.000 CIS FEALTH 90UP <thd< td=""><td></td><td></td><td></td></thd<>			
L001 CIS FEALTH 90UP S5109 22-269745 Acta Health Inc. PA I.A. Acta Health Biolog Done chip. 100.000 CIS FEALTH 90UP Done chip. 100.000 CIS FEALTH 90UP <thd< td=""><td>ration</td><td>NO C</td><td>0</td></thd<>	ration	NO C	0
Loot CIS Health GRUP Cound Adda Model Adda Model Adda Model Description CIS Health Cound Description CIS Health Cound C			0
L0001 CVS FALTH GRUP			
L001 CVS FELTH GRUP D0000 IS2-220070 Performax, Inc. DEC. NIA Perfoig Wealth Group, Inc. Demership. 100.000. C/S Health Group, Inc. Demership. </td <td></td> <td></td> <td>3</td>			3
D001 CNS HEALTH GROUP D0000 87-682355 Strip Torld, LLC UT NA Prodigy Health Group, Inc. Onnership. 100000 C/S Health Group D001 CNS HEALTH GROUP D0000 31-588846 American Health Holding, Inc. Dimership. 100000 C/S Health Group Dimership. Dimership. Dimership.			0
L001 CVS FEALTH GROUP Description Procision Benefit Services, Inc. DE NNA. Prodigy Health Group, Inc. Ownership 100.000 CVS Health Group 0.001 CVS FEALTH GROUP MAR Prodigy Health Group, Inc. Ownership 1000.000 CVS Health Group Inc. Inc. Inc. Inc. Inc. Inc. Inc.	ration	NO	0
1.0001 CVS HEALTH GROUP	ration	NO	0
100 CVS H<H 90UP 0000 CVS H<H 90UP 00000 CVS H<H 90UP 00000 <t< td=""><td></td><td></td><td>0</td></t<>			0
1001 CVS HEALTH BRQUP 0.0000 19 - 1264154 100.000 CVS HEALTH BRQUP 0.0000 0.000 CVS HEALTH BRQUP 0.0000 CVS HEALTH BRQUP 0.00000 CVS HEAL			
JODI OYS HEALTH GROLP D0000 Be-0537707 Administrative Enterprises, Inc. AZ NA Matrix Health Holdings, LC Onership 100.000 OVS Health OVS D001 OVS HEALTH GROLP D0000 IS Health Stative Enterprises, Inc. AZ NA Matrix Health Holdings, LC Onership 100.000 OVS Health OVS D001 OVS HEALTH GROLP D0000 IS Health Stative Enterprises, Inc. AZ NA Matrix Health Holdings, LC Onership 100.000 OVS Health OVS D001 OVS HEALTH GROLP D0000 IS Health Holdings, LC OH NA Metrix Health Health, Inc. Onership 100.000 OVS Health OVS D001 OVS HEALTH GROLP D0000 GVS Health OVS Professional Risk Management, Inc. OH NIA Aetna Inc. Omership 100.000 OVS Health OVS D001 OVS HEALTH GROLP D0050 GS-1181209 Brentwood, Temessee TN IA Aetna Inc. Omership 100.000 OVS Health OVS Health OVS D001 OVS HEA			0
1.001			0
1.001. US HEALTH GRUP 00000. 16-1684.061. 100.000 CVS HEALTH GRUP 00000. CVS HEA	ration	NO	0
1.001. US HEALTH GRUP 00000. 16-1684.061. 100.000 CVS HEALTH GRUP 00000. CVS HEA	ration	NO	0
.0001 CVS HEALTH GROUP .0000 34-1670239 .000 CVS Heal Th GROUP .001 .0VS Heal Th GROUP .0000 .0VS Heal Th GROUP .00000 .0VS Heal Th GROUP .000000 <			
D001 CVS FEALTH GROUP D0000 34-1348032 D000 CVS Health GROUP Ownership D0000 CVS Health GROUP D0000 <td></td> <td></td> <td></td>			
.0001CVS HEALTH GROUP.6850062-1181209A etna Inc. Continental Life Insurance Company of <th< td=""><td></td><td></td><td>0</td></th<>			0
.0001 CVS HEALTH GROUP	ration	NO	0
	ration	NO	0
001 CVS HEALTH GROUP			
.0001 CVS FEALTH GROUP		10	•
D001CVS HEALTH GROUPD000045-4901541B0.300CVS Health CVSD001CVS HEALTH GROUPD000006-1270755APP Holdings, Inc.CT.NIA.Aetna Life Insurance CompanyOwnership.100.000CVS Health CVSD001CVS HEALTH GROUP3615306-1286276Aetna Insurance Company of ConnecticutCT.IA.APP Holdings, Inc.Ownership.100.000CVS Health CVSD001CVS HEALTH GROUP0000006-1028469Aetna Life Assignment Company of ConnecticutCT.NIA.APP Holdings, Inc.Ownership.100.000CVS Health CVSD001CVS HEALTH GROUP0000006-1373153Aetna Life Assignment CompanyCT.NIA.APH Holdings, Inc.Ownership.100.000CVS Health CVSD001CVS HEALTH GROUP0000006-1423207Aetna Life Assignment CompanyCT.NIA.APH Holdings, Inc.Ownership.100.000CVS Health CVSD001CVS HEALTH GROUP0000006-1423207Aetna Resources L.L.C.CT.NIA.Aetna Life Insurance CompanyOwnership.100.000CVS Health CVSD001CVS HEALTH GROUP0000006-1423207Aetna Resources L.L.C.DENIA.Aetna Life Insurance CompanyOwnership.100.000CVS Health CVSD001CVS HEALTH GROUP0000020-3180700Aetna Ventures, LLCDENIA.Aetna Life Insurance CompanyOwnership.100.000CVS Health CVSD001CVS HEALTH GROUP00000085-391872		N0	
.0001 CVS HEALTH GROUP .00000 06-1270755 APP Holdings, Inc. APP Holdings, Inc.			0
001 CVS HEALTH GROUP	ration	YES	3
001 CVS HEALTH GROUP			0
.0001 CVS HEALTH GROUP .00000 06-1028469 .0000 CVS HealTh GROUP .00000 06-1373153 .0000 CVS HealTh GROUP .00000 06-1373153 .0000 CVS HealTh GROUP .00000 06-1373153 .0000 CVS HealTh GROUP .00000 20-3678339 .0000 .0000 .0000 .0000 .0000 .0000 .0000 .0000 .0000 .0000 .0000 .0000 .000000 .000000 .000000 <th< td=""><td></td><td></td><td></td></th<>			
			0
001 CVS HEALTH GROUP Ownership 100.000 CVS Health Aetna Life Insurance Company Ownership 100.000 CVS Health GROUP Ownership 100.000 CVS Health GROUP Ownership 100.000 CVS Health GROUP Ownership Insurance			
001 CVS HEALTH GROUP			0
			0
001 CVS HEALTH GROUP	ration	NO	0
0001 CVS HEALTH GROUP			0
0001 CVS HEALTH GROUP 0000 58-2160656			0
			18
			19
	ration	N0	
0001 CVS HEALTH GROUP 00000 31-1001351 00000 49.860 CVS Health C			
			21
			0
			0
0001 CVS HEALTH GROUP 00000 23-2354500 U.S. Healthcare Properties. Inc. PA NIA Aetna Financial Holdings. LLC 0wnership. 100.000 CVS Health C	ration	NO C	0
.0001 CVS HEALTH GROUP			
.0001 UVS HEALTH GROUP			
			1
			0
		N0	0
	ration	NO	0
			0
			0
	ration	INU	V

SCHEDULE Y PART 1A - DETAIL OF INSURANCE HOLDING COMPANY SYSTEM

1	2	3	4	5	6	7	8	9	10	11	12	13	14	15	16
	-	Ũ	•	Ũ	Ũ	,	0	Ŭ	10		Type	lf		10	
											of Control	Control			1 '
											(Ownership,	is		ls an	1
						Name of Securities			Relation-		Board.	Owner-		SCA	1
								Dami						Filing	1
						Exchange	Newson	Domi-	ship		Management,	ship		5	1
~		NAIC	15			if Publicly Traded	Names of	ciliary	to		Attorney-in-Fact,	Provide		Re-	1
Group		Company	ID	Federal		(U.S. or	Parent, Subsidiaries	Loca-	Reporting	Directly Controlled by	Influence,	Percen-	Ultimate Controlling	quired?	1.
Code	Group Name	Code	Number	RSSD	CIK	International)	Or Affiliates	tion	Entity	(Name of Entity/Person)	Other)	tage	Entity(ies)/Person(s)	(Yes/No)	*
0001	. CVS HEALTH GROUP	00000	33-0052273				Health and Human Resource Center, Inc	CA	IA	Horizon Behavioral Services, LLC	Ownership	100.000	CVS Health Corporation	N0	0
0001	CVS HEALTH GROUP	00000	75-2420973				Resources for Living, LLC	TX	NIA	Horizon Behavioral Services, LLC	Ownership	100.000	CVS Health Corporation	N0	0
0001	CVS HEALTH GROUP	00000	36-3681261				The Vasquez Group Inc.	IL	NIA	Horizon Behavioral Services, LLC	Ownership	100.000	CVS Health Corporation	N0	0
0001	CVS HEALTH GROUP	00000	22-3178125				Work and Family Benefits, Inc.	NJ	NIA	Horizon Behavioral Services, LLC	Owner ship		CVS Health Corporation	N0	0
0001	CVS HEALTH GROUP	00000	27-1773021				Aetna Card Solutions, LLC	CT	NIA	Aetna Financial Holdings, LLC	Ownership		CVS Health Corporation	NO NO	0
0001	CVS HEALTH GROUP	00000 00000	20-5216478 91-1774434				PayFlex Holdings, Inc PavFlex Systems USA, Inc.	DE NE	NIA NIA	Aetna Financial Holdings, LLC PavFlex Holdings, Inc.	Ownership Ownership	100.000	CVS Health Corporation CVS Health Corporation	NO NO	0 0
0001	CVS HEALTH GROUP		91-1774434 06-0876836					NE	NIA	Aetna Inc.	Ownership		CVS Health Corporation	NO	
0001	CVS HEALTH GROUP		23-2710210				Aetna Health and Life Insurance Company Aetna Health Insurance Company	UI PA	IA IA	Aetna Inc.	Ownership Ownership	100.000	CVS Health Corporation	NO	0
0001	CVS HEALTH GROUP		57-0805126				Aetna Health Insurance Company of New York	PA	IA IA	Aetha Inc.	Ownership	100.000	CVS Health Corporation	NO	00
0001	CVS HEALTH GROUP	00000	06-1571642				Aetna International LLC			Aetna Life Insurance Company	Ownership	100.000	CVS Health Corporation	NO	0
0001	CVS HEALTH GROUP		98-0211470				Aetna Life & Casualty (Bermuda) Ltd.		NIA	Aetna International LLC	Ownership	100.000	CVS Health Corporation	NO	0
0001	CVS HEALTH GROUP		30-102 I 14/ U			•••••	Aetna Insurance (Singapore) PTE. LTD.		IA	Aetha International LLC	Ownership		CVS Health Corporation	NO	0
0001	CVS HEALTH GROUP		86-1455140				Aetna International Ex Pat LLC		NIA	Aetna International LLC	Owner ship	100.000	CVS Health Corporation	NO	0
0001	CVS HEALTH GROUP		00-1400 140				Aetna Global Benefits (Bermuda) Limited		NIA	Aetna International LLC	Owner ship	100.000	CVS Health Corporation		0
0001	CVS HEALTH GROUP						Goodhealth Worldwide (Global) Limited	BMU	NIA	Aetna Global Benefits (Bermuda) Limited	Owner ship	100.000	CVS Health Corporation	NO	0
0001	CVS HEALTH GROUP						Aetna Global Benefits (Europe) Limited	GBR	NIA	Aetna Global Benefits (Bermuda) Limited	Owner ship	100.000	CVS Health Corporation	NO	0
0001	CVS HEALTH GROUP						Goodhealth Worldwide (Asia) Limited	HKG	NIA	Aetna Global Benefits (Bermuda) Limited	Owner ship	100.000	CVS Health Corporation	NO	0
0001	CVS HEALTH GROUP	00000					Aetna Global Benefits Limited	ARE	NIA	Aetna Global Benefits (Bermuda) Limited	Ownership	100.000	CVS Health Corporation	N0	0
0001	CVS HEALTH GROUP						PT. Aetna Global Benefits Indonesia	IDN	NIA	Aetna Global Benefits (Bermuda) Limited	Ownership		CVS Health Corporation	N0	4
0001	CVS HEALTH GROUP						Aetna Global Benefits (Middle East) LLC	ARE	NIA	Aetna Global Benefits (Bermuda) Limited	Ownership	49.000	CVS Health Corporation	NO	
							Aetna Global Benefits (Asia Pacific) Limited			Notina arobar Bonorito (Bormada) Ermitod					
0001	CVS HEALTH GROUP	00000						HKG	NIA	Aetna Global Benefits (Bermuda) Limited	Ownership	100.000	CVS Health Corporation	NO	0
.0001	CVS HEALTH GROUP						PT Aetna Management Consulting	. IDN	NIA	Aetna International LLC	Ownership		CVS Health Corporation	NO	0
	CVS HEALTH GROUP						Spinnaker Topco Limited	BMU	NIA	Aetna Global Benefits (Bermuda) Limited	Ownership.	100.000	CVS Health Corporation	NO	0
0001	CVS HEALTH GROUP						Spinnaker Bidco Limited	GBR	NIA	Spinnaker Topco Limited	Ownership	100.000	CVS Health Corporation	NO	0
0001	CVS HEALTH GROUP	00000					Aetna Holdco (UK) Limited	GBR	NIA	Spinnaker Bidco Limited	Ownership		CVS Health Corporation	NO	0
										Aetna Global Benefits (Asia Pacific)	·				1
0001	CVS HEALTH GROUP						PT Aetna Management Consulting	IDN	NIA	Limited	Ownership		CVS Health Corporation	NO	0
0001	CVS HEALTH GROUP						Aetna Global Benefits (UK) Limited	GBR	NIA	Aetna Holdco (UK) Limited	Ownership		CVS Health Corporation	N0	0
0001	. CVS HEALTH GROUP	00000					Aetna Insurance Company Limited	GBR	IA	Aetna Holdco (UK) Limited	Ownership		CVS Health Corporation	N0	0
										Aetna Global Benefits (Asia Pacific)					1
0001	. CVS HEALTH GROUP	00000					Indian Health Organisation Private Limited	IND	NIA	Limited	Ownership	0.020	CVS Health Corporation	N0	2
							Aetna Health Insurance Company of Europe DAC								1
0001	. CVS HEALTH GROUP	00000						IRL	IA	Aetna International LLC	Ownership	100.000	CVS Health Corporation	N0	0
							Aetna (Shanghai) Enterprise Services Co. Ltd.								1
0001	. CVS HEALTH GROUP	00000						CHN	NIA	Aetna International LLC	Ownership	100.000	CVS Health Corporation	N0	0
							Aetna (Beijing) Enterprise Management			Aetna (Shanghai) Enterprise Services Co.					1 .
0001	. CVS HEALTH GROUP	00000					Services Co., Ltd	CHN	NIA	Ltd	Ownership	100.000	CVS Health Corporation	NO	0
0001	CVS HEALTH GROUP	00000					Aetna Global Benefits (Singapore) PTE. LTD	SGP	NIA	Aetna International LLC	Ownership	100.000	CVS Health Corporation	N0	0
										Aetna Global Benefits (Singapore) PTE, LTD					1.
0001	CVS HEALTH GROUP	00000					Indian Health Organisation Private Limited	IND	NIA		Ownership		CVS Health Corporation	N0	2
0001	CVS HEALTH GROUP	00000	22-2578985				AUSHC Holdings, Inc.	CT	NIA	Aetna Inc.	Ownership	100.000	CVS Health Corporation	N0	0
0001	CVS HEALTH GROUP	00000					Aetna Global Holdings Limited	GBR	NIA	Aetna International LLC	Ownership		CVS Health Corporation	NO	0
0001	CVS HEALTH GROUP	00000	00 1100170				Aetna Insurance (Hong Kong) Limited	HKG	IA	Aetna Global Holdings Limited	Ownership		CVS Health Corporation	N0	0
0001	CVS HEALTH GROUP	00000 00000	06-1182176 52-2182411				PHPSNE Parent Corporation	DE DE	NIA NIA	AUSHC Holdings, Inc Aetna Inc.	Ownership		CVS Health Corporation CVS Health Corporation	NO NO	7
	CVS HEALTH GROUP						Active Health Management, Inc.				Ownership Ownership				0
0001	CVS HEALTH GROUP	00000 00000	47-0970432 23-2604867				Health Data & Management Solutions, Inc Aetna Integrated Informatics, Inc	DE PA	NIA NIA	Active Health Management, Inc Active Health Management, Inc.	Ownership Ownership	100.000 100.000	CVS Health Corporation CVS Health Corporation	NO NO	0 0
0001	CVS HEALTH GROUP		23-2604867 27-2192415				Health Re. Inc.	PA VT	NIA IA	Active Health Management, Inc.	Ownership	100.000	CVS Health Corporation CVS Health Corporation	NO	0
0001	CVS HEALTH GROUP		81-0579372				Phoenix Data Solutions LLC	VI DE	IA NIA	Aetna Inc. Aetna Inc.	Ownership	100.000	CVS Health Corporation CVS Health Corporation	NO NO	0
0001	CVS HEALTH GROUP	00000	51-05/93/2				ASI Wings, LLC		NIA NIA	Aetna Inc.	Ownership		CVS Health Corporation	NO	0
0001	CVS HEALTH GROUP		47-4556274				Echo Merger Sub, Inc.		NIA	Aetna Inc.	Ownership Ownership	100.000	CVS Health Corporation	NO	0
0001	CVS HEALTH GROUP	00000	47-4556274				Aetna Corporate Services, LLC	DE DE	NIA	Aetha Inc.	Ownership		CVS Health Corporation	NO NO	0
		00000	נדו ודנדי וד				notina voipulate velvices, LLU	UL		notha mo.	. Tourior antp			IWU	v

SCHEDULE Y PART 1A - DETAIL OF INSURANCE HOLDING COMPANY SYSTEM

4	2	3	4	E	6	7	0	0	10	11	12	13	14	15	16
	2	3	4	э	0	/	0	9	10	11			14	15	10
											Туре	lf			
											of Control	Control			
											(Ownership,	is		ls an	
						Name of Securities			Relation-		Board,	Owner-		SCA	
						Exchange		Domi-	ship		Management,	ship		Filing	
		NAIC				if Publicly Traded	Names of	ciliary	to		Attorney-in-Fact,	Provide		Re-	
0				E a da na l						Discatly Constantial by			Lillian at a Countrallian		
Group		Company	ID	Federal	<u></u>	(U.S. or	Parent, Subsidiaries	Loca-	Reporting	Directly Controlled by	Influence,	Percen-	Ultimate Controlling	quired?	
Code	Group Name	Code	Number	RSSD	CIK	International)	Or Affiliates	tion	Entity	(Name of Entity/Person)	Other)	tage	Entity(ies)/Person(s)	(Yes/No	
0001	CVS HEALTH GROUP	00000	85-3918720				CVS Cabot Holdings Inc	DE	NIA	Aetna Inc	Ownership	0.280	CVS Health Corporation	N0	
0001	CVS HEALTH GROUP	00000	85-3918567				CVS Shaw Holdings Inc	DE	NIA	Aetna Inc	Ownership		CVS Health Corporation	N0	20
0001	CVS HEALTH GROUP	00000	31-1001351				Omnicare, LLC	DE	NIA	Aetna Inc	Ownership	0.280	CVS Health Corporation	N0	
0001	CVS HEALTH GROUP	81973	75-1296086				Coventry Health and Life Insurance Company	MO	IA	Aetna Health Holdings, LLC	Ownership		CVS Health Corporation	N0	0
							Aetna Better Health of Kentucky Insurance			Coventry Health and Life Insurance Company					
0001	CVS HEALTH GROUP	15761	47-3279217				Company	KY	IA		Ownership		CVS Health Corporation	NO	0
0001	CVS HEALTH GROUP		52-1801446				Group Dental Service, Inc.	MD	NIA	Aetna Health Holdings, LLC	Ownership		CVS Health Corporation	NO	0
0001	CVS HEALTH GROUP	95846	52-2056201				Group Dental Service of Maryland, Inc	MD	IA	Group Dental Service, Inc.	Ownership		CVS Health Corporation	NO	0
.0001	CVS HEALTH GROUP		81-4345344				Aetna Network Services LLC	CT	NIA	Aetna Health Holdings, LLC	Ownership	100.000	CVS Health Corporation	N0	0
0001	CVS HEALTH GROUP		42-1244752				Aetna Health of Iowa Inc.	IA	IA	Aetna Health Holdings, LLC	Ownership.		CVS Health Corporation	NO	0
.0001	CVS HEALTH GROUP		42-1308659				Coventry Health Care of Nebraska, Inc.	NE	IA	Aetna Health Holdings, LLC	Ownership	100.000	CVS Health Corporation	N0	0
							Aetna Risk Assurance Company of Connecticut								
0001	CVS HEALTH GROUP		47-2049117				Inc.	CT	IA	Aetna Health Holdings, LLC	Ownership	100.000	CVS Health Corporation	NO	0
0001	CVS HEALTH GROUP		74-2381406				Aetna Health Inc.	LA	IA	Aetna Health Holdings, LLC	Ownership.	100.000	CVS Health Corporation	NO	0
0001	CVS HEALTH GROUP		23-2366731				HealthAssurance Pennsylvania. Inc.	PA	IA	Aetna Health Holdings, LLC	Ownership		CVS Health Corporation	N0	0
			20 2000701				Coventry Prescription Management Services,			Actina ricartin nordrings, EEO	owner amp				
0001	CVS HEALTH GROUP		47-0854096				Inc.	NV	NIA	Aetna Health Holdings, LLC	Ownership		CVS Health Corporation	NO	0
	CVS HEALTH GROUP		81-3564875				Aetna Better Health of Nevada Inc.	NV	NIA.	Aetna Health Holdings, LLC	Ownership	100.000	CVS Health Corporation	NO	0
0001	CVS HEALTH GROUP		54-1576305				Coventry Health Care of Virginia, Inc.	VA	IA	Aetna Health Holdings, LLC	Ownership		CVS Health Corporation	NO	
	CVS HEALTH GROUP		01-0646056								Ownership	100.000	CVS Health Corporation	NO	0
							Coventry Transplant Network, Inc.			Aetna Health Holdings, LLC					
0001	CVS HEALTH GROUP	96377	43-1372307				Coventry Health Care of Missouri, Inc	MO	IA	Aetna Health Holdings, LLC	Ownership		CVS Health Corporation	NO	0
0001	CVS HEALTH GROUP		43-1702094		•••••		Aetna Better Health of Missouri LLC	MO	IA	Aetna Health Holdings, LLC	Ownership		CVS Health Corporation	N0	0
0001	CVS HEALTH GROUP	95408	55-0712129				Coventry Health Care of West Virginia, Inc	WV	IA	Aetna Health Holdings, LLC	Ownership		CVS Health Corporation	N0	0
0001	CVS HEALTH GROUP	00000	62-1411933				Coventry HealthCare Management Corporation	DE	NIA	Aetna Health Holdings, LLC	Ownership		CVS Health Corporation	N0	0
0001	CVS HEALTH GROUP		47-4352768				Aetna HealthAssurance Pennsylvania, Inc	PA	IA	Aetna Health Holdings, LLC	Ownership		CVS Health Corporation	N0	0
0001	CVS HEALTH GROUP	95489	48-0840330				Coventry Health Care of Kansas, Inc	KS	IA	Aetna Health Holdings, LLC	Ownership		CVS Health Corporation	N0	0
0001	CVS HEALTH GROUP	16072	81-3370401				Aetna Better Health of Kansas Inc	KS	IA	Aetna Health Holdings, LLC	Ownership		CVS Health Corporation	N0	0
0001	CVS HEALTH GROUP	12193	20-1052897				Aetna Better Health of Michigan Inc	MI	IA	Aetna Health Holdings, LLC	Ownership		CVS Health Corporation	N0	0
0001	CVS HEALTH GROUP	95407	87-0345631				Aetna Health of Utah Inc	UT	IA	Aetna Health Holdings, LLC	Ownership		CVS Health Corporation	N0	0
0001	CVS HEALTH GROUP	00000	20-4416606				Aetna Better Health of Tennessee Inc	TN	NIA	Aetna Health Holdings, LLC	Ownership		CVS Health Corporation	N0	0
0001	CVS HEALTH GROUP	74160	37-1241037				Coventry Health Care of Illinois, Inc	IL	IA	Aetna Health Holdings, LLC	Ownership		CVS Health Corporation	NO	0
							Coventry Health Care National Accounts, Inc.			-					
0001	CVS HEALTH GROUP		20-8070994					DE	NIA	Aetna Health Holdings, LLC	Ownership		CVS Health Corporation	NO	0
.0001	CVS HEALTH GROUP		20-5185442				Coventry Health Care National Network, Inc.	DE	NIA	Aetna Health Holdings, LLC	Ownership.	100.000	CVS Health Corporation	NO.	0
0001	CVS HEALTH GROUP		26-1293772				Coventry Consumer Advantage, Inc.		NIA.	Aetna Health Holdings, LLC	Ownership.		CVS Health Corporation	NO	0
.0001	CVS HEALTH GROUP		20-1736437				First Health Group Corp.		NIA	Aetna Health Holdings, LLC	Ownership	100.000	CVS Health Corporation	N0	Ő
							First Health Life & Health Insurance Company								
0001	CVS HEALTH GROUP		38-2242132					ТХ	IA	First Health Group Corp	Ownership		CVS Health Corporation	NO	0
0001	CVS HEALTH GROUP		91-1832429				First Choice of the Midwest LLC	SD		First Health Group Corp.	Owner ship		CVS Health Corporation	NO	0
0001	CVS HEALTH GROUP	00000	52-1320522				Claims Administration Corp.		NIA	First Health Group Corp.	Ownership	100.000	CVS Health Corporation	NO	0
	CVS HEALTH GROUP		20-1130063				Florida Health Plan Administrators, LLC		NIA.	Aetna Health Holdings, LLC	Ownership	100.000	CVS Health Corporation	NO	0
0001	CVS HEALTH GROUP	95114	65-0986441				Aetna Better Health of Florida Inc.	FL		Florida Health Plan Administrators. LLC	Ownership		CVS Health Corporation	NO	0
	CVS HEALTH GROUP		65-0453436				Coventry Health Plan of Florida, Inc.	FL	IA IA	Florida Health Plan Administrators, LLC	Ownership	100.000	CVS Health Corporation	NO	0
0001	CVS HEALTH GROUP		65-0453436 59-3750548				Carefree Insurance Services, Inc.	FL		Florida Health Plan Administrators, LLC Florida Health Plan Administrators, LLC			CVS Health Corporation	NO	
			59-3/50548 36-4391310						NIA		Ownership				0
0001	CVS HEALTH GROUP		30-4391310				bswift LLC	DE	NIA	Aetna Health Holdings, LLC	Ownership		CVS Health Corporation	N0	0
0001	CVS HEALTH GROUP	00000					Virtual Home Healthcare L.L.C.	ARE	NIA	Aetna Global Holdings Limited	Ownership		CVS Health Corporation	NO	
0001	CVS HEALTH GROUP	00000	26-1582982				MHNet Specialty Services, LLC	MD	NIA	Aetna Health Holdings, LLC	Ownership		CVS Health Corporation	N0	0
0001	CVS HEALTH GROUP	00000	37-1448790				Mental Health Network of New York IPA, Inc	NY	NIA	MHNet Specialty Services, LLC	Ownership		CVS Health Corporation	N0	0
0001	CVS HEALTH GROUP	00000	72-1106596				Mental Health Associates, Inc	LA	NIA	MHNet Specialty Services, LLC	Ownership		CVS Health Corporation	N0	0
0001	CVS HEALTH GROUP	00000	20-4276336				MHNet of Florida, Inc	FL	NIA	MHNet Specialty Services, LLC	Ownership		CVS Health Corporation	N0	0
0001	CVS HEALTH GROUP	16242	81-5030233				Aetna Better Health of Washington, Inc	WA	IA	Aetna Health Holdings, LLC	Ownership		CVS Health Corporation	N0	0
1							Banner Health and Aetna Health Insurance								
0001	CVS HEALTH GROUP	00000	81-5212760				Holding Company LLC	DE	NIA	Aetna ACO Holdings, Inc.	Ownership	50 000	CVS Health Corporation	NO	

SCHEDULE Y PART 1A - DETAIL OF INSURANCE HOLDING COMPANY SYSTEM

1	2	3	4	5	6	7	8	9	10	11	12	13	14	15	16
	2	U	-	0	Ŭ	1	0		10		Туре	If	17	10	10
											of Control	Control			
														ls an	
											(Ownership,	is			
						Name of Securities		_	Relation-		Board,	Owner-		SCA	
						Exchange		Domi-	ship		Management,	ship		Filing	
		NAIC				if Publicly Traded	Names of	ciliary	to		Attorney-in-Fact,	Provide		Re-	
Group		Company	ID	Federal		(U.S. or	Parent, Subsidiaries	Loca-	Reporting	Directly Controlled by	Influence,	Percen-	Ultimate Controlling	quired?	
Code	Group Name	Code	Number	RSSD	CIK	International)	Or Affiliates	tion	Entity	(Name of Entity/Person)	Other)	tage	Entity(ies)/Person(s)	(Yes/No) *
						,	Banner Health and Aetna Health Insurance		Í	Banner Health and Aetna Health Insurance	, · · · · · · · · · · · · · · · · · · ·	Ŭ			
0001	CVS HEALTH GROUP		81-5281115				Company	AZ	IA	Holding Company LLC	Ownership	100.000	CVS Health Corporation	NO	0
										Banner Health and Aetna Health Insurance					
0001	CVS HEALTH GROUP		81-5290023				Banner Health and Aetna Health Plan Inc	AZ	IA	Company	Ownership	100.000	CVS Health Corporation	NO	0
							Allina Health and Aetna Health Insurance			· · · · · ·					
0001	CVS HEALTH GROUP		81-5112888				Holding Company LLC	DE	NIA	Aetna ACO Holdings, Inc.	Ownership	50,000	CVS Health Corporation	NO	
										Allina Health and Aetna Health Insurance					
0001	CVS HEALTH GROUP		82-2091197				Allina Health and Aetna Insurance Company	MN	IA	Holding Company LLC	Ownership.	100.000	CVS Health Corporation	NO	
										Allina Health and Aetna Health Insurance					
0001	CVS HEALTH GROUP		87-2843387				Allina Health and Aetna Health Plan Inc	MN	NIA	Holding Company LLC	Ownership	100.000	CVS Health Corporation	NO	0
							Sutter Health and Aetna Insurance Holding								
0001	CVS HEALTH GROUP		82-2171057				Company LLC	DE	NIA	Aetna ACO Holdings, Inc.	Ownership.	.50.000	CVS Health Corporation	NO	
							Sutter Health and Aetna Administrative			Sutter Health and Aetna Insurance Holding					
0001	CVS HEALTH GROUP		82-2560624				Services LLC	DE	NIA	Company LLC	Ownership.	100.000	CVS Health Corporation	NO.	
										Sutter Health and Aetna Insurance Holding					
	CVS HEALTH GROUP	16979	82-2567822				Sutter Health and Aetna Insurance Company	CA	ΙΑ	Company LLC	Ownership.	100.000	CVS Health Corporation	NO.	
0001	CVS HEALTH GROUP						Aetna Holdings (Thailand) Limited		NIA	Aetna Global Holdings Limited	Ownership		CVS Health Corporation	NO	
							Aetna Health Insurance (Thailand) Public			·····					
0001	CVS HEALTH GROUP						Company Limited		IA	Aetna Global Holdings Limited	Ownership		CVS Health Corporation	NO	
							Aetna Health Insurance (Thailand) Public			ů			·		
0001	CVS HEALTH GROUP						Company Limited		IA	Minor Health Entreprise Co, Ltd	Ownership		CVS Health Corporation	NO	
							Aetna Health Insurance (Thailand) Public								
0001	CVS HEALTH GROUP						Company Limited		IA	Health Care Management Co. Ltd.	Ownership	28,000	CVS Health Corporation	NO	
0001	CVS HEALTH GROUP						Health Care Management Co. Ltd.	THA	NIA	Aetna Global Holdings Limited	Ownership		CVS Health Corporation	NO	
0001	CVS HEALTH GROUP	00000					Minor Health Entreprise Co, Ltd	THA	NIA	Aetna Global Holdings Limited	Ownership		CVS Health Corporation	NO	
0001	CVS HEALTH GROUP						Minor Health Entreprise Co. Ltd.		NIA	Aetna Holdings (Thailand) Limited	Ownership.		CVS Health Corporation	NO	
0001	CVS HEALTH GROUP	00000					Health Care Management Co. Ltd.	THA	NIA	Aetna Holdings (Thailand) Limited	Ownership		CVS Health Corporation	NO	
0001	CVS HEALTH GROUP		82-3031812				Aetna Pharmacy Management Services LLC	DE	NIA	Aetna Health Holdings, LLC	Ownership			NO	0
0001	CVS HEALTH GROUP		82-3333789				Aetna Better Health of North Carolina Inc	NC	IA	Aetna Health Holdings, LLC	Ownership		CVS Health Corporation	NO	0
0001	CVS HEALTH GROUP	14053	27-2186150				Aetna Better Health of Illinois Inc.	IL	IA	Aetna Health Holdings, LLC	Ownership		CVS Health Corporation	NO	0
0001	CVS HEALTH GROUP	00000	87-3223066				Aetna Better Health of Indiana Inc.	IN	NIA	Aetna Health Holdings, LLC	Ownership		CVS Health Corporation	NO	0
]										• ·					
]]															
1								1							

Asterisk	Explanation
1	Aetna Life Insurance Company own substantially all of the non-managing membership interests of Aetna Partners Diversified Fund LLC.
2	Indian Health Organisation Private Limited is 0.019857% owned by Aetna Global Benefits (Asia Pacific) and 99.980143% owned by Aetna Global Benefits (Singapore) PTE. LTD.
3	Aetna ACO Holdings Inc. is owned by Aetna Life Insurance Company (302 shares); Aetna Health Inc. (PA) (198 shares); and Aetna Health Holdings, LLC (1 share).
4	PT. Aetna Global Benefits Indonesia is also 20% owned by Suhatsyah Rivai, Aetna's Nominee.
5	Aetna Global Benefits (Middle East) LLC is also 51% owned by Euro Gulf LLC, Aetna's Nominee.
6	. Innovation Health Holdings LLC. Is also 50% owned by Inova Health System Foundation.
7	PHPSNE Parent Corporation is 55% owned by AUSHC Holdings, Inc. The remaining 45% is owned by thirteen different hospitals (non-affiliates) which are shareholders with varying degrees of ownership.
8	Texas Health + Aetna Health Insurance Holding Company LLC is also 50% owned by Texas Health Resources.
9	Banner Health and Aetna Health Insurance Holding Company LLC is also 50% owned by Banner Health.
10	Allina Health and Aetna Insurance Holding Company LLC is also 50% owned by Allina Health System.
11	Sutter Health and Aetna Insurance Holding Company LLC is also 50% owned by Sutter Health Plan Products Organization, LLC.

Asterisk	Explanation
12	Aetna Holdings (Thailand) Limited is also 51% owned by Mr. Paiboon Sutantivorakoon plus Aetna Global Benefits (Bermuda) Limited owns 1 share
13	.] Aetna Health Insurance (Thailand) Public Company Limited is also owned by Aetna Global Benefits (Bermuda) Limited (1 share), Aetna Holdings (Thailand) Limited (1 share); Aetna Services (Thailand) Limited (1 share); and Mr. Buncha Tanphragorn (1 share)
14	Minor Health Enterprise Co, Ltd is also (1 share) owned by Aetna Global Benefits (Bermuda) Limited.
15	Virtual Home Health Care L.L.C. is also 51% owned by CBD Commercial Brokers LLC, Aetna's Nominee.
16	Health Care Management Co. Ltd. Is also (1 share) owned by Aetna Global Benefits (Bermuda) Limited.
17	Aetna Services (Thailand) Limited is also (1 share) owned by Aetna Global Benefits (Bermuda) Limited and (1 share) owned by Aetna Global Holdings Limited.
18	Coram Clinical Trials, Inc. is 75% owned by CVS Pharmacy, Inc. and 25% owned by Aetna Life Insurance Company.
19	CVS Cabot Holdings Inc is owned 99.72% by Coram Clinical Trials, Inc. and 0.28% owned by Aetna Inc.
20	CVS Shaw Holdings Inc is owned 99.72% by Coram Clinical Trials, Inc. and 0.28% owned by Aetna Inc.
21	Omnicare, LLC is 0.28% owned by Aetna Inc. The Company is also owned by CVS Cabot Holdings Inc. and CVS Shaw Holdings Inc., with 49.86% each ownership.

SUPPLEMENTAL EXHIBITS AND SCHEDULES INTERROGATORIES

The following supplemental reports are required to be filed as part of your statement filing. However, in the event that your company does not transact the type of business for which the special report must be filed, your response of NO to the specific interrogatory will be accepted in lieu of filing a "NONE" report and a bar code will be printed below. If the supplement is required of your company but is not being filed for whatever reason enter SEE EXPLANATION and provide an explanation following the interrogatory questions.

		Response
1.	Will the Medicare Part D Coverage Supplement be filed with the state of domicile and the NAIC with this statement?	NO
2.	AUGUST FILING Will the regulator-only (non-public) Communication of Internal Control Related Matters Noted in Audit be filed with the state of domicile and electronically with the NAIC (as a regulator-only non-public document) by August 1? The response for 1st and 3rd quarters should be N/A. A NO response resulting with a bar code is only appropriate in the 2nd quarter.	N/A
	Explanation:	
1.	The data for this supplement is not required to be filed	
	Bar Code:	

1. Medicare Part D Coverage Supplement [Document Identifier 365]

SCHEDULE A - VERIFICATION Real Estate

		1	2
			Prior Year Ended
		Year to Date	December 31
1.	Book/adjusted carrying value, December 31 of prior year		
2.	Cost of acquired:		
	2.1 Actual cost at time of acquisition		
	2.2 Additional investment made after acquisition		
3.	Current year change in encumbrances		
4.	Total gain (loss) on disposals		
5.	Deduct amounts received on disposals		
6.	Total foreign exchange change in book/adjusted rying		
7.	Deduct current year's other than temporary impainment recognized		
8.	Deduct current year's depreciation		
9.	Book/adjusted carrying value at the end of current period (Lines 1+2+3+4-5+6-7-8)		
10.	Deduct total nonadmitted amounts		
11.	Statement value at end of current period (Line 9 minus Line 10)		

SCHEDULE B - VERIFICATION

	Mongage Loans		
		1	2
			Prior Year Ended
		Year to Date	December 31
1.	Book value/recorded investment excluding accrued interest, December 31 of prior year		
2.	Cost of acquired:		
	2.1 Actual cost at time of acquisition		
	2.2 Additional investment made after acquisition		
3.	Capitalized deferred interest and other		
4.	Accrual of discount		
5.	Unrealized valuation increase (decrease)		
6.	Total gain (loss) on disposals		
7.	Deduct amounts received on disposals		
8.	Deduct amortization of premium and mortgage in test part and the mitma test and tes		
9.	Total foreign exchange change in book value/recursed investment exchange accrued atterest manual manual manual and a second		
10.	Deduct current year's other than temporary impairment recognized		
11.	Book value/recorded investment excluding accrued interest at end of current period (Lines 1+2+3+4+5+6-7-8+9-10)		
12.	Total valuation allowance		
13.	Subtotal (Line 11 plus Line 12)		
14.	Deduct total nonadmitted amounts		
15.	Statement value at end of current period (Line 13 minus Line 14)		

SCHEDULE BA - VERIFICATION

	Other Long-Term Invested Assets	1	2
			Prior Year Ended
		Year to Date	December 31
1.	Book/adjusted carrying value, December 31 of prior year		
2.	Cost of acquired:		
	2.1 Actual cost at time of acquisition		
	2.2 Additional investment made after acquisition		
3.	Capitalized deferred interest and other		
4.	Accrual of discount		
5.	Unrealized valuation increase (decrease)		
6.	Total gain (loss) on disposals		
7.	Deduct amounts received on disposals		
8.	Deduct amortization of premium and depreciation		
9.	Total foreign exchange change in book/adjusted carrying value		
10.	Deduct current year's other than temporary impairment recognized		
11.	Book/adjusted carrying value at end of current period (Lines 1+2+3+4+5+6-7-8+9-10)		
12.	Deduct total nonadmitted amounts		
13.	Statement value at end of current period (Line 11 minus Line 12)		

SCHEDULE D - VERIFICATION

Bonds and Stocks

		1	2
			Prior Year Ended
		Year to Date	December 31
1.	Book/adjusted carrying value of bonds and stocks, December 31 of prior year		
2.	Cost of bonds and stocks acquired		
3.	Accrual of discount		
4.	Unrealized valuation increase (decrease)		(197,718)
5.	Total gain (loss) on disposals	(527,622)	
6.	Deduct consideration for bonds and stocks disposed of		
7.	Deduct amortization of premium		
8.	Total foreign exchange change in book/adjusted carrying value	0	
9.	Deduct current year's other than temporary impairment recognized		
10.	Total investment income recognized as a result of prepayment penalties and/or acceleration fees		
11.	Book/adjusted carrying value at end of current period (Lines 1+2+3+4+5-6-7+8-9+10)		
12.	Deduct total nonadmitted amounts	0	
13.	Statement value at end of current period (Line 11 minus Line 12)	31,017,059	29,894,579

SCHEDULE D - PART 1B

Showing the Acquisitions, Dispositions and Non-Trading Activity During the Current Quarter for all Bonds and Preferred Stock by NAIC Designation

		2 2	3	4	5	6	7	8
	Book/Adjusted	A	Discouting		Book/Adjusted	Book/Adjusted	Book/Adjusted	Book/Adjusted
	Carrying Value Beginning	Acquisitions During	Dispositions During	Non-Trading Activity During	Carrying Value End of	Carrying Value End of	Carrying Value End of	Carrying Value December 31
NAIC Designation	of Current Quarter	Current Quarter	Current Quarter	Current Quarter	First Quarter	Second Quarter	Third Quarter	Prior Year
BONDS								
1. NAIC 1 (a)				(10,413)		0	0	24,211,699
2. NAIC 2 (a)		0		(22,981)		0	0	
3. NAIC 3 (a)		0	0	(53,010)		0	0	
4. NAIC 4 (a)		0	1,000,000		0	0	0	
5. NAIC 5 (a)	0	0	0	0	0	0	0	
6. NAIC 6 (a)		0	0	0	0	0	0	
7. Total Bonds	38,763,504	35,971,114	35,537,551	25,510	39,222,577	0	0	38,763,504
PREFERRED STOCK								
FREI ERRED STOCK								
	_	_	_			_	_	_
8. NAIC 1		0	0	0	0	0	0	0
9. NAIC 2		0	0	0	0	0	0	0
10. NAIC 3	0	0	0	0	0	0	0	0
11. NAIC 4	0	0	0	0	0	0	0	0
12. NAIC 5	0	0	0	0	0	0	0	0
13. NAIC 6	0	0	0	0	0	0	0	0
14. Total Preferred Stock	0	0	0	0	0	0	0	0
15. Total Bonds and Preferred Stock	38,763,504	35,971,114	35,537,551	25,510	39,222,577	0	0	38,763,504

(a) Book/Adjusted Carrying Value column for the end of the current reporting period includes the following amount of short-term and cash equivalent bonds by NAIC designation:

Schedule DA - Part 1 - Short-Term Investments

ΝΟΝΕ

Schedule DA - Verification - Short-Term Investments **NONE**

Schedule DB - Part A - Verification - Options, Caps, Floors, Collars, Swaps and Forwards **NONE**

Schedule DB - Part B - Verification - Futures Contracts

NONE

Schedule DB - Part C - Section 1 - Replication (Synthetic Asset) Transactions (RSATs) Open **NONE**

Schedule DB-Part C-Section 2-Reconciliation of Replication (Synthetic Asset) Transactions Open **NONE**

Schedule DB - Verification - Book/Adjusted Carrying Value, Fair Value and Potential Exposure of Derivatives

ΝΟΝΕ

SCHEDULE E - PART 2 - VERIFICATION (Cash Equivalents)

	(Cash Equivalents)	1	2
		Year To Date	Prior Year Ended December 31
1.	Book/adjusted carrying value, December 31 of prior year	8,869,354	9,051,710
2.	Cost of cash equivalents acquired		
3.	Accrual of discount		
4.	Unrealized valuation increase (decrease)	0	
5.	Total gain (loss) on disposals	9	(141)
6.	Deduct consideration received on disposals		
7.	Deduct amortization of premium	0	
8.	Total foreign exchange change in book/adjusted carrying value	0	
9.	Deduct current year's other than temporary impairment recognized	0	
10.	Book/adjusted carrying value at end of current period (Lines 1+2+3+4+5-6-7+8-9)	10 , 155 , 375	8,869,354
11.	Deduct total nonadmitted amounts	0	
12.	Statement value at end of current period (Line 10 minus Line 11)	10,155,375	8,869,354

Schedule A - Part 2 - Real Estate Acquired and Additions Made

ΝΟΝΕ

Schedule A - Part 3 - Real Estate Disposed **NONE**

Schedule B - Part 2 - Mortgage Loans Acquired and Additions Made **NONE**

Schedule B - Part 3 - Mortgage Loans Disposed, Transferred or Repaid **NONE**

Schedule BA - Part 2 - Other Long-Term Invested Assets Acquired and Additions Made **NONE**

Schedule BA - Part 3 - Other Long-Term Invested Assets Disposed, Transferred or Repaid

ΝΟΝΕ

SCHEDULE D - PART 3

Show All Long-Term Bonds and Stock Acquired During the Current Quarter

			Show All Long-1	erm Bonds and Stock Acquired During the Current Quarter					
1	2	3	4	5	6	7	8	9	10 NAIC
									Designation,
									NAIC
									Designation
									Modifier
									and
									SVO
					Number of			Paid for Accrued	Admini-
CUSIP			Date		Shares of			Interest and	strative
Identification	Description	Foreign	Acquired	Name of Vendor	Stock	Actual Cost	Par Value	Dividends	Symbol
00901F-AA-4	AIMCO SERIES 21-16A 1.369% 01/17/35		01/10/2022 CHASE SEC	CURITIES		1,001,400			3 1.A FE
1109999999.	Subtotal - Bonds - Industrial and Miscellaneous (Unaffiliated)					1,001,400	1,000,000	993	3 XXX
2509999997.	Total - Bonds - Part 3					1,001,400	1,000,000	993	3 XXX
250999998.	Total - Bonds - Part 5					XXX	XXX	XXX	XXX
2509999999.	Total - Bonds					1,001,400	1,000,000	993	3 XXX
4509999997.	Total - Preferred Stocks - Part 3					0	XXX	(XXX
450999998.	Total - Preferred Stocks - Part 5					XXX	XXX	XXX	XXX
4509999999.	Total - Preferred Stocks					0	XXX	(XXX
	SCHWAB STRATEGIC TR US DIV SCHWAB STRATEGIC TR US DIV			s Securities, LLC				()
921946-40-6	VANGUARD WHITEHALL FDS VANGUARD WHITEHALL FDS		01/06/2022 Strategas	s Securities, LLC)
	Subtotal - Common Stocks - Industrial and Miscellaneous (Unaffiliated) Pub	icly Traded				1,990,140	XXX	(XXX
	Total - Common Stocks - Part 3					1,990,140	XXX	(XXX
	Total - Common Stocks - Part 5					XXX	XXX	XXX	XXX
	Total - Common Stocks					1,990,140	XXX	(XXX
5999999999.	Total - Preferred and Common Stocks					1,990,140	XXX	(XXX
6009999999 -	Totals					2,991,540	XXX	993	3 XXX

SCHEDULE D - PART 4

Show All Long-Term Bonds and Stock Sold, Redeemed or Otherwise Disposed of During the Current Quarter

	17 18 Foreign xchange Realized	19	20 Bond Interest/	21	22 NAIC Desig- nation, NAIC Desig- nation
Prior Year Current Other Than Adjusted Change in Adjusted F					Desig- nation, NAIC Desig-
Prior Year Current Other Than Adjusted Foreign Adjusted F					nation, NAIC Desig-
Prior Year Current Change in Foreign Year's Book/ Exchange Book/ Prior Year Current Other Than Adjusted Change in Adjusted F					NAIC Desig-
Prior Year Current Change in Foreign Year's Book/ Exchange Book/ Prior Year Current Other Than Adjusted Change in Adjusted F					Desig-
Prior Year Current Change in Foreign Year's Book/ Exchange Book/ Prior Year Current Other Than Adjusted Change in Adjusted F					
Prior Year Year's Book/ Exchange Book/ Prior Year Current Other Than Adjusted Adjusted F					
Prior Year Current Other Than Adjusted Change in Adjusted F			Interest/		
				01.11.1	Modifier
	xchange Realized		Stock	Stated	and
			Dividends	Con-	SVO
	Gain Gain	Total Gain	Received	tractual	Admini-
	Loss) on (Loss) or		During	Maturity	strative
	Disposal Disposa	I Disposal	Year	Date	Symbol
US TREASURY NOTE/BOND US TREASURY N/B Strategas Securities, 01/31/2022 LLC 223,047 223,047 250,000 209,531 210,247 0.00 81 0.0	0 12.71	8 12,718	875	11/15/2050	1 /
0109999999. Subtotal - Bonds - U.S. Governments 223,047 250,000 209,531 210,247 0 81 0 81 0 210,329	0 12.71	,	875	XXX	XXX
URBNIE GVERNIET SU NECCEP 6.876%	0 12,71	0 12,710	0/5	~~~	
90372U-AR-5 05/21/290		0)(490,000)		.05/21/2029	4.B FE
0309999999. Subtotal - Bonds - All Other Governments 510,000 1,000,000 1,000,000 888,086 111,914 0 0 111,914 0 1,000,000	0 (490,00	0) (490,000)	19, 100	XXX	XXX
BLUEMOUNTAIN CLO LTD SERIES 20-30A CLASS B					
	0	.00		.01/15/2033	. 1.C FE
40049J-AV9 03/18/25 D. 03/30/2022 Call 110.4545 D. 03/30/2		0)		.03/18/2025	2.A FE
1109999999. Subtotal - Bonds - Industrial and Miscellaneous (Unaffiliated) 618,918 584,000 647,961 638,433 0 (4,094) 0 (4,094) 0 634,340	0 (50,34	0) (50,340)	48,414	XXX	XXX
2509999997. Total - Bonds - Part 3 1,351,965 1,834,000 1,857,492 1,736,766 111,914 (4,013) 0 107,901 0 1,844,669	0 (527,62		68,389	XXX	XXX
2509999998. Total - Bonds - Part 5 XXX XXX XXX XXX XXX XXX XXX XXX XXX	XXX XXX	XXX	XXX	XXX	XXX
2509999999. Total - Bonds 1,351,965 1,834,000 1,857,492 1,736,766 111,914 (4,013) 0 107,901 0 1,844,669	0 (527,62	(527,622)	68,389	XXX	XXX
4509999997. Total - Preferred Stocks - Part 3 0 0 XXX 0 0 0 0 0 0 0 0 0 0	0	0 0	0	XXX	XXX
4509999998. Total - Preferred Stocks - Part 5 XXX XXX XXX XXX XXX XXX XXX XXX XXX	XXX XXX	XXX	XXX	XXX	XXX
4509999999. Total - Preferred Stocks 0 0 XXX 0 0 0 0 0 0 0 0 0 0 0	0	0 0	0	XXX	XXX
598999997. Total - Common Stocks - Part 3 0 0 XXX 0 0 0 0 0 0 0 0 0 0 0	0	0 0	0	XXX	XXX
598999998. Total - Common Stocks - Part 5 XXX	XXX XXX	XXX	XXX	XXX	XXX
5989999999. Total - Common Stocks 0 0 XXX 0 0 0 0 0 0 0 0 0 0 0	0	0 0	0	XXX	XXX
5999999999. Total - Preferred and Common Stocks 0 XXX 0 <th< td=""><td>0</td><td>0 0</td><td>0</td><td>XXX</td><td>XXX</td></th<>	0	0 0	0	XXX	XXX
6009999999 - Totals	0 (527.62	2) (527,622)	68.389	XXX	XXX

Schedule DB - Part A - Section 1 - Options, Caps, Floors, Collars, Swaps and Forwards Open **NONE**

> Schedule DB - Part B - Section 1 - Futures Contracts Open **NONE**

Schedule DB - Part B - Section 1B - Brokers with whom cash deposits have been made **NONE**

Schedule DB - Part D - Section 1 - Counterparty Exposure for Derivative Instruments Open **NONE**

Schedule DB - Part D-Section 2 - Collateral for Derivative Instruments Open - Pledged By **NONE**

Schedule DB - Part D-Section 2 - Collateral for Derivative Instruments Open - Pledged To **NONE**

Schedule DB - Part E - Derivatives Hedging Variable Annuity Guarantees **NONE**

Schedule DL - Part 1 - Reinvested Collateral Assets Owned **NONE**

Schedule DL - Part 2 - Reinvested Collateral Assets Owned **NONE**

SCHEDULE E - PART 1 - CASH									
		Month	End Depository	Balances					
1	2	3	4	5	Book Balance at End of Each Month During Current Quarter				
		Rate of	Amount of Interest Received During Current	at Current	6	7	8	-	
Depository	Code	Interest	Quarter	Statement Date	First Month	Second Month	Third Month	*	
State Street Bank and Trust CoBoston, MA		0.000	0	0	2,497,935	0	0	xxx.	
0199998. Deposits in 0 depositories that do not exceed the allowable limit in any one depository (See instructions) - Open Depositories	xxx	xxx						xxx	
0199999. Totals - Open Depositories	XXX	XXX	0	0	2,497,935	0	0	XXX	
0299998. Deposits in depositories that do not exceed the allowable limit in any one depository (See instructions) - Suspended Depositories	xxx	xxx						xxx	
0299999. Totals - Suspended Depositories	XXX	XXX	0	0	0	0	0	XXX	
0399999. Total Cash on Deposit	XXX	XXX	0	0	2,497,935	0	0	XXX	
0499999. Cash in Company's Office	XXX	XXX	XXX	XXX				XXX	
								· · · · · · · · · · · · · · · · · · · ·	
				-					
0599999. Total - Cash	XXX	XXX	0	0	2,497,935	0	0	XXX	

SCHEDULE E - PART 2 - CASH EQUIVALENTS

Show Investments Owned End of Current Quarter

1	2	3	4	5	6	7 Book/Adjusted	8 Amount of Interest	9 Amount Received
CUSIP	Description	Code	Date Acquired	Rate of Interest	Maturity Date	Carrying Value	Due and Accrued	During Year
	Total - U.S. Government Bonds					0	0	0
	Total - All Other Government Bonds					0	0	0
	Total - U.S. States, Territories and Possessions Bonds					0	0	0
	Total - U.S. Political Subdivisions Bonds					0	0	0
0909999999.	Total - U.S. Special Revenues Bonds					0	0	0
	ALBEMARLE CORP OP 4(2) 144A				04/18/2022		0	
	ANCOR FLEXIBLES INA CP 4 2 14AA		03/15/2022	0.920 0.890	04/11/2022	2,414,383 1,985,804	0	
	ENTERPRISE PRODUCTS CP 4(2) 144A FORTUNE BRANDS HOME & SE CP 4(2) 144A							
	Controlle Director Director and Controlle and Controlled And Controlled Contr						0	
	SPIRE INC CP 4(2) 144A		03/21/2022				0	.265
	Subtotal - Bonds - Industrial and Miscellaneous (Unaffiliated) - Issuer Obligations				_	10, 153, 537	0	3,202
	Total - Industrial and Miscellaneous (Unaffiliated) Bonds					10, 153, 537	0	3,202
1309999999.	Total - Hybrid Securities					0	0	0
1509999999.	Total - Parent, Subsidiaries and Affiliates Bonds					0	0	Q
1909999999.	Subtotal - Unaffiliated Bank Loans					0	0	Q
	Total - Issuer Obligations					10, 153, 537	0	3,202
24299999999	Total - Residential Mortgage-Backed Securities					0	0	c,
2439999999	Total - Commercial Mortgage-Backed Securities					0	0	(
	244999999. Total - Other Loan-Backed ordinated Securities							(
	Total - SVO Identified Funds					0	0	
	Total - Affiliated Bank Loans					<u> </u>	0	
	Total - Unaffiliated Bank Loans					0	0	
2509999999.						10.153.537	0	3.202
	FEDERATED INVESTORS INC TREASURY OBLIGATION FUND		03/30/2022	0.000		1,838	0	3,202
	Subtotal - Exempt Money Market Mutual Funds - as Identified by the SVO					1,838	0	(
0200000000						1,000	· · · · ·	•
		.						
		.						
		.						
8609999999 -	Total Cash Equivalents					10, 155, 375	0	3,202